

## JISC Quarterly Report July 1, 2020 - September 30, 2020

	July 1, 2020 - September 30, 2020	
#'s by Referral Type	Total Referrals	46
	JISC CPD	37
	Community Referrals	7
	Walk-Ins	3
#'s by Arrest Type	Felony	2
	MCC	4
	Misdemeanor	31
	Agg. Assault/Use Deadly Weapon	2
	Battery - Cause Bodily Harm	1
	Burglary	1
	Carry/DISCH Air Rifle/Street Replica	
	Firearms/Pellet Gun	1
	CRIM Damage to Property <\$500	1
	CRIM Trespass to Residence	1
	Criminal Trespass To Real Property	2
#'s by Arrest Charge	CTTV	16
	Damage to Public Property	1
	Domestic Battery - Bodily Harm	1
	Poss Ammunition- W/O Valid FOID	1
	Receive/Possess/Sell Stolen Vehicle	2
	Reckless Conduct	2
	Riding Bicycle on Sidewalk	1
	Soliciting Unlawful Business	2
	Theft Lost/Mislaid/Prop/<\$500	2
#'s by Police District	District 1	4
	District 2	4

10/15/2020



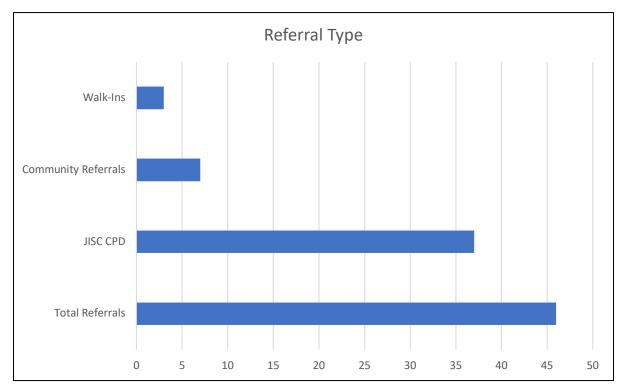
	District 3	2
	District 7	8
	District 8	1
	District 9	4
	District 10	2
	District 11	8
	District 12	2
	District 15	2
# youth referred rearrested while Receiving Services (based on CPD notification)		0
	Low Risk	11
, , , , , , , , , , , , , , , , , , ,	Medium & High Risk	7
# youth by Risk Level	Total Pre-YASIs Completed	18
	Total Referrals	46
Average # days between arrest and Date	Average # of Days between Arrest & Assessment Phase	23
	# of Referrals in Assessment Phase with Arrest	13
youth Entered into Assessment Phase	Referrals that Entered Assessment Phase	17
	Total Referrals	46
Average # days between arrest and Date youth Entered Case Plan Implementation Phase	Average # of Days between Arrest & Case Implementation Phase	39
	# of Referrals in Case Implementation Phase with Arrest	6
	Referrals that Entered Case Implementation Phase	10
	Total Referrals	46
Average # days between arrest and Date youth first Receive Services Internally	Average # of Days between Arrest & Receiving Services Internally	39

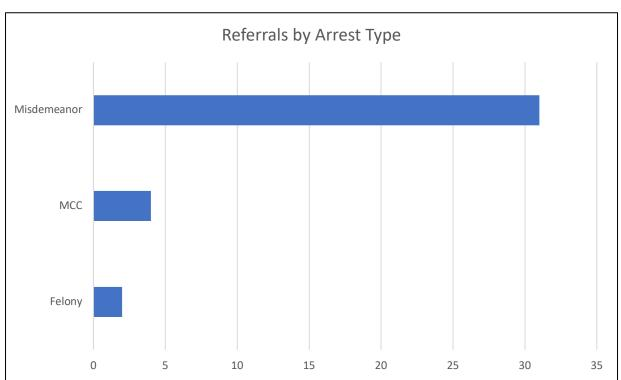


I		1
	# of Referrals Receiving Services Internally with Arrest	6
	Referrals Receiving Services Internally	9
	Total Referrals	46
# Youth referred to an External Service	# of Referrals to ESP of Youth Referred during Quarter	1
Provider (ESP)	Total Referrals to ESP during Quarter	7
	Mentoring (UCAN RISE)	4
	Mentoring (BUILD)	1
ESP Service Type	Mental Health (H.A.S Healthcare Alternative Systems Inc)	1
	Employment (After School Matters)	1
# total cases closed	Cases Closed as Not Served	20
	Cases Closed as Served	54
	Total Cases Closed During Quarter	74
Average number of days between arrest and	Average # of Days between Arrest & Case Closure	198
closure	# of Cases Closed with Arrest	57
	Total Cases Closed During Quarter	74
	Cases Closed as Not Served	8
# cases recommended for closure of youth referred during quarter	Cases Closed as Served	2
	Total Cases Recommended for Closure	10
V (f )	Youth/family unresponsive	9
Youth/family unresponsive after arrest	Services declined	1

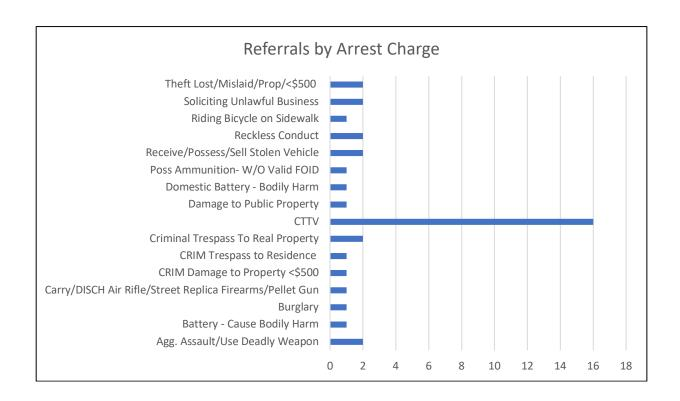
10/15/2020

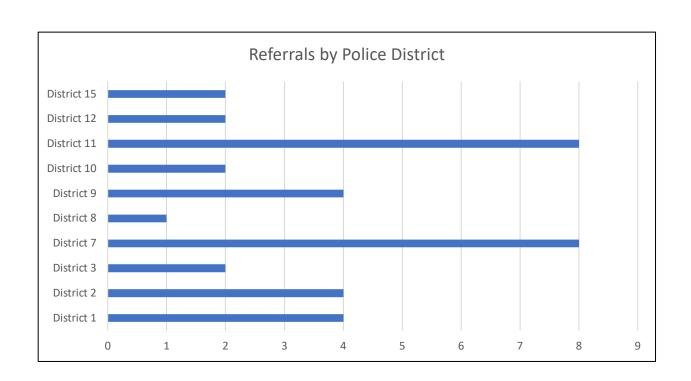




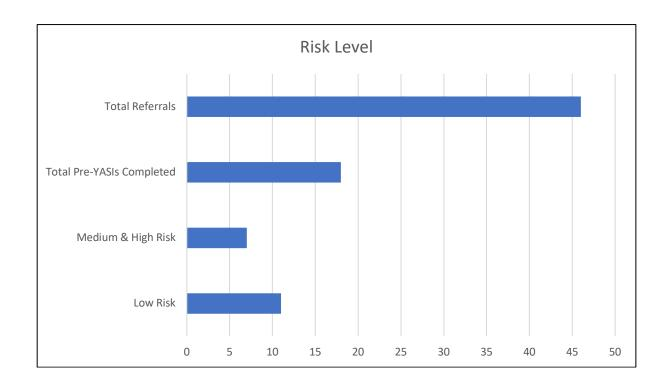


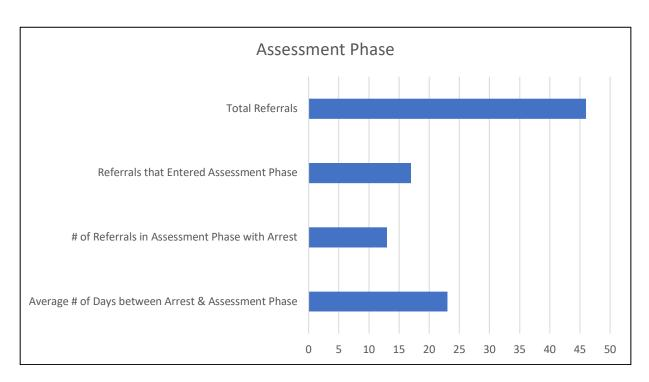




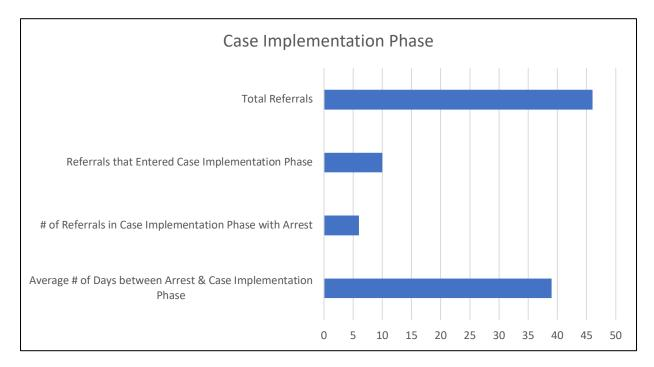


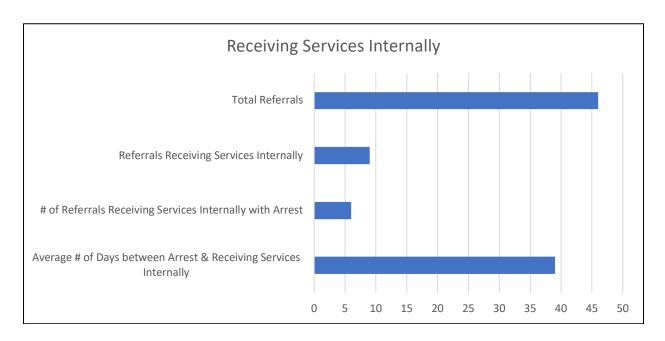




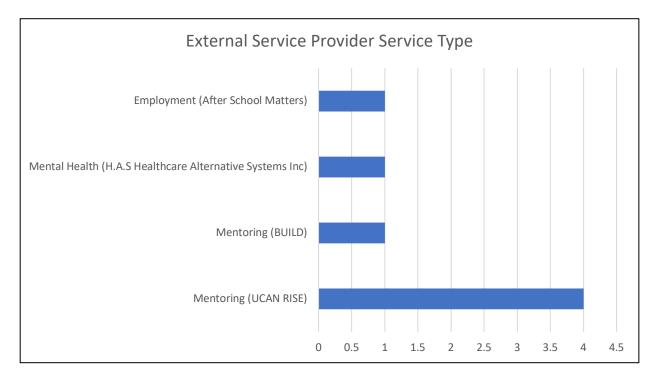


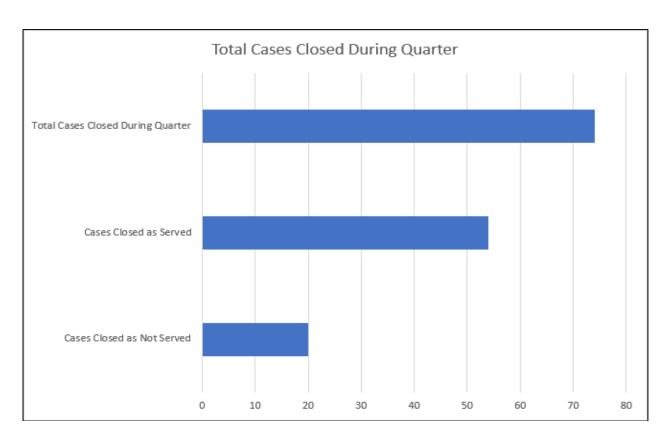












10/15/2020



