


Office of the Mayor - 001

Fiscal Year 2023

Budget Recommendation Fact Sheet

\$15.60 mil FY23 Proposed Budget

\$0.67 mil More than the Revised FY22 Budget



23 positions

More than FY22 Budget

111 Employees

Active as of Oct 2022 (104 Budgeted for FY22)

75.3% funded

with Corporate Funds

\$10.84 mil Personnel

\$1.17 mil Non-personnel

Department Overview

Budget Appropriations by Category

| Appropriation Category | 2022-R | 2023 | Change \$ C | hange % |
|---------------------------------------|------------|------------|-------------|---------|
| 00 - Personnel Services | \$10,840.6 | \$14,736.4 | \$3,895.8 | 35.9% |
| 01 - Contractual Services | \$3,760.1 | \$531.7 | (\$3,228.4) | -85.9% |
| 02 - Travel | \$104.0 | \$104.0 | \$0.0 | 0.0% |
| 03 - Commodities and Materials | \$30.0 | \$30.0 | \$0.0 | 0.0% |
| 91 - Specific Items and Contingencies | \$200.0 | \$200.0 | \$0.0 | 0.0% |
| Total Appropriation | \$14,934.6 | \$15,602.1 | \$667.5 | 4.5% |
| A second a la T han a secola | | | | |

Amounts in Thousands

- The 2023 Budget Recommendation appropriates \$15.60 million to the Mayor's Office, which is an increase of \$0.67 million, or 4.5%, from the revised FY22 budget.
- The appropriation category driving the FY23 increase is **Personnel** Services, which is increasing by \$3.90 million, or 35.9%, from the revised FY22 budget. While Personnel is up, **Contractual**
 - Services is budgeted down by \$3.23 million, or (85.9%), in FY23.
 The large budget swings for Personnel and Contractual can be attributed to a re-allocation of ARP Funds in FY23.

| ARP Fiscal Recovery Funds | | | | |
|---------------------------|-----------|-----------|-------------|----------|
| Appropriation Category | 2022-R | 2023 | Change \$ | Change % |
| 00 - Personnel Services | \$0.0 | \$2,705.4 | \$2,705.4 | New |
| 01 - Contractual Services | \$2,705.4 | \$0.0 | (\$2,705.4) | Cut |
| Total Appropriation | \$2,705.4 | \$2,705.4 | \$0.0 | 0.0% |
| Amounts in Thousands | | | | |

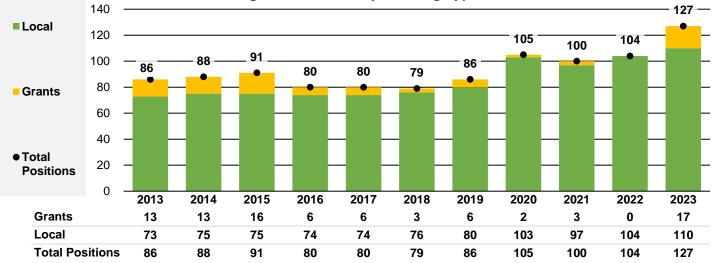
- > A majority of funding, 75.3%, comes from the Corp Fund in FY23.
- The proposed FY23 Budget appropriates 127 positions, which is 23 positions more than the FY22 budget. As of October 2022, the Mayor's Office has 111 active employees.

What's New?

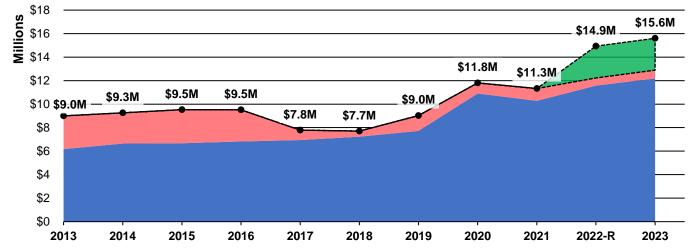
- > New Personnel Position Titles
 - **Recovery Team Program Manager** 13 positions, \$1.39M total
 - Recovery Team Program Director 2 positions, \$295K total
- Added Positions to Existing Titles
 - 12 positions added to 6 different existing Titles; Approx \$1.2M in total salary
- Cut Positions from Existing Titles
 - 4 positions cut to 3 different existing Titles; Approx (\$360K) in total salary

Historical

Budgeted Positions by Funding Type



Budget Appropriations by Funding Type Local Grants ARP • Total



| Budget Appropriations by Funding Type | Ordinance | | Revised | Proposed | 2023 vs. 2022-R | |
|--|------------|------------|------------|------------|-----------------|----------|
| Funding Type | 2020 | 2021 | 2022-R | 2023 | Change \$ | Change % |
| Local | | | | | - | |
| 100 - Corporate Fund | \$10,536.5 | \$9,913.3 | \$11,122.0 | \$11,747.2 | \$625.2 | 5.6% |
| 355 - Special Events and Municipal Hotel Operators' Occupation Tax Fund | \$363.5 | \$373.2 | \$454.3 | \$439.6 | (\$14.7) | -3.2% |
| Local Total | \$10,899.9 | \$10,286.4 | \$11,576.3 | \$12,186.7 | \$610.5 | 5.3% |
| Grants | | | | | - | |
| Coronavirus Local Fiscal Rec. Fund | \$0.0 | \$0.0 | \$2,705.4 | \$2,705.4 | \$0.0 | 0.0% |
| Other Grants | \$904.0 | \$1,045.0 | \$653.0 | \$710.0 | \$57.0 | 8.7% |
| Grants Total | \$904.0 | \$1,045.0 | \$3,358.4 | \$3,415.4 | \$57.0 | 1.7% |
| Total Appropriation | \$11,803.9 | \$11,331.4 | \$14,934.6 | \$15,602.1 | \$667.5 | 4.5% |
| Amounts in Thousands | | | | | | |