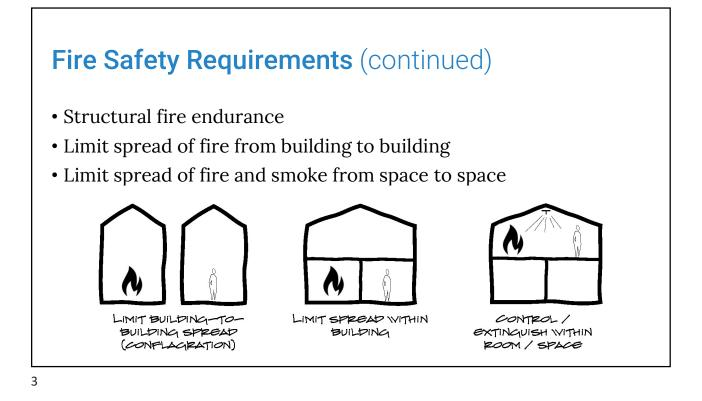
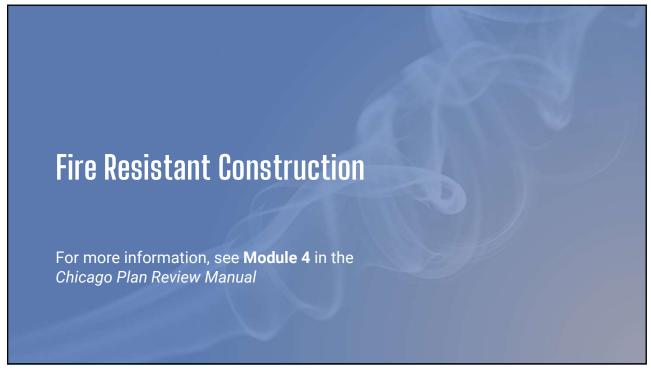
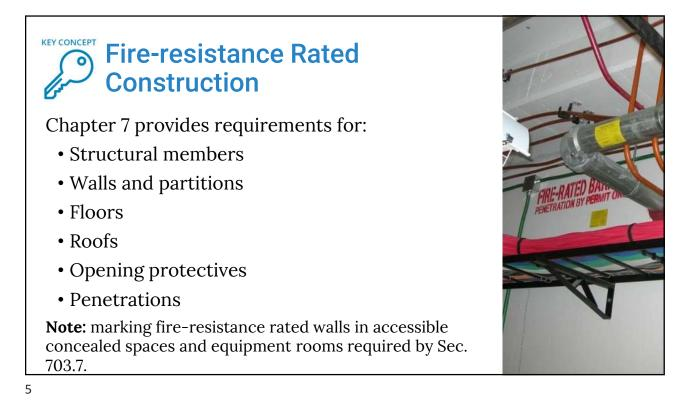


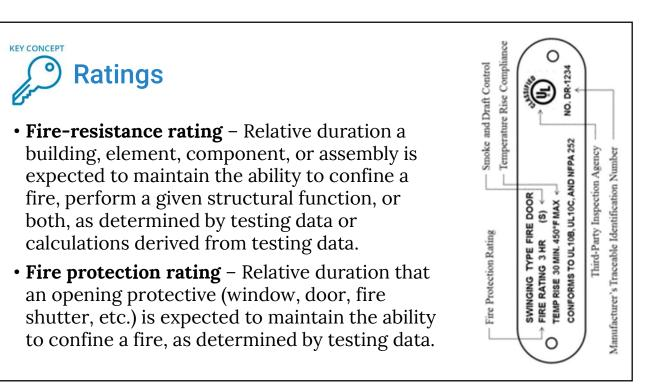
Fire-resistance-rated and smoke resistant construction Fire protection and life safety systems Means of egress Chapter 7 deals with "passive" fire resistance

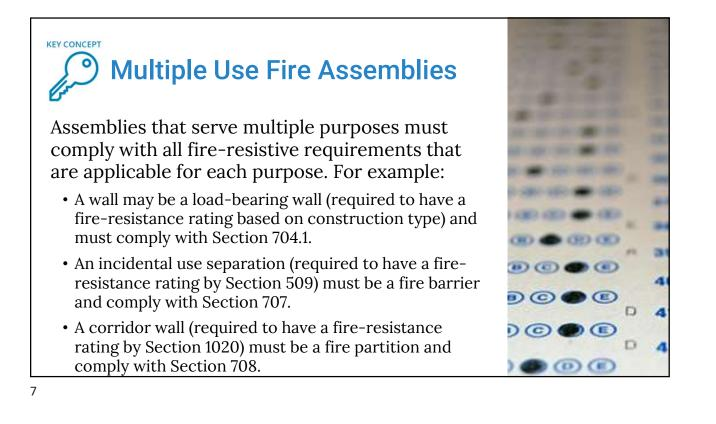


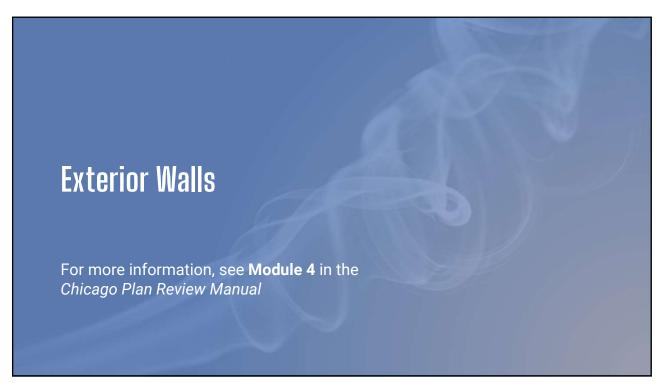






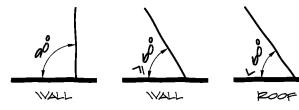






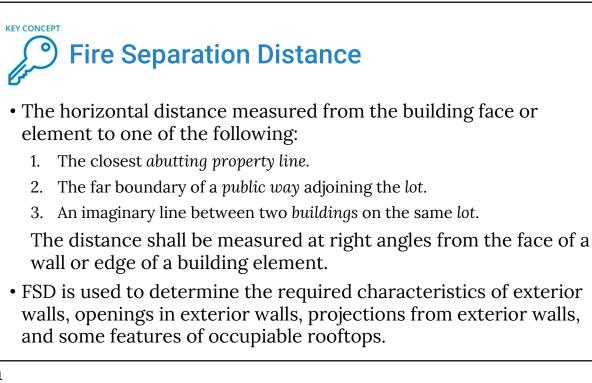
Exterior Walls

- Exterior walls are required to be fire-resistance rated based on both construction type (if load bearing) and fire-separation distance.
- Exterior surfaces with a slope less than 60° from horizontal, such as windowsills and the top surface of parapets, must meet requirements for roofs.

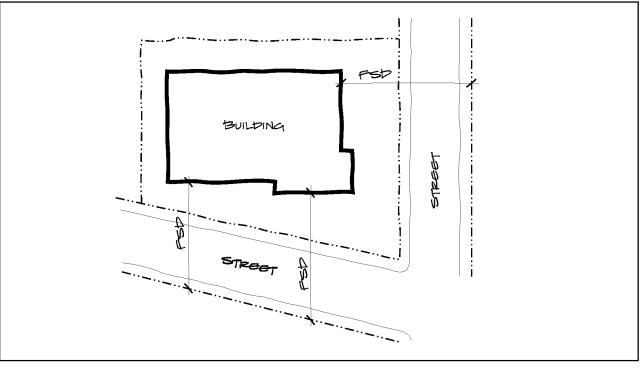


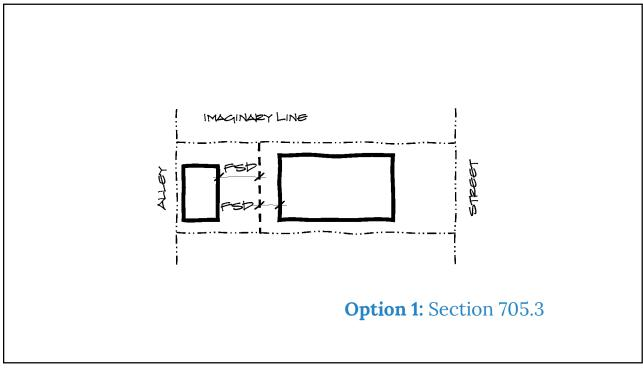


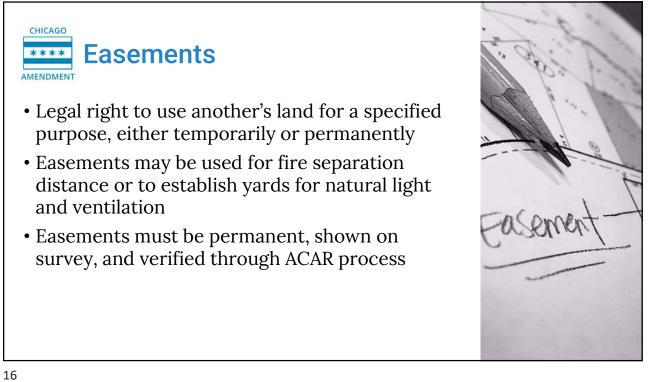
10

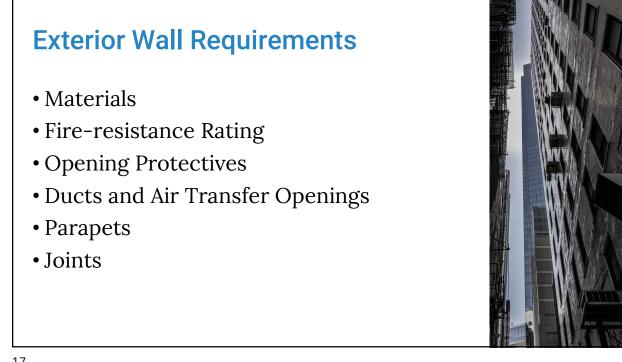


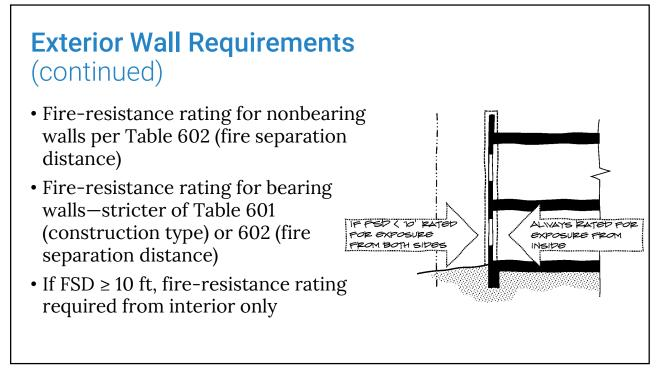
City of Chicago Department of Buildings

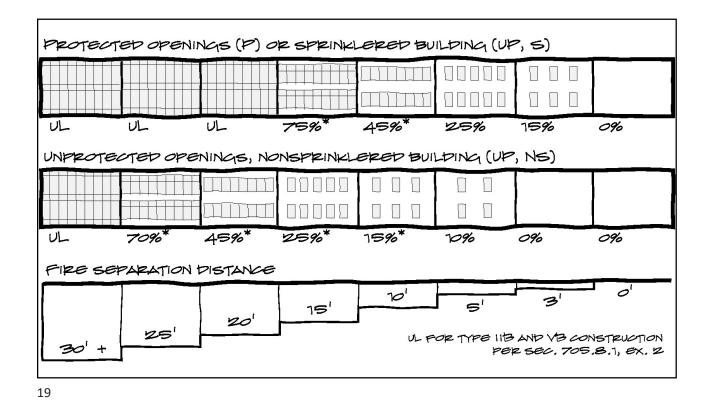




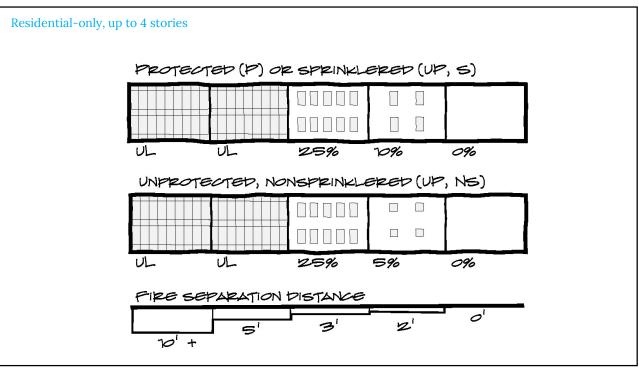






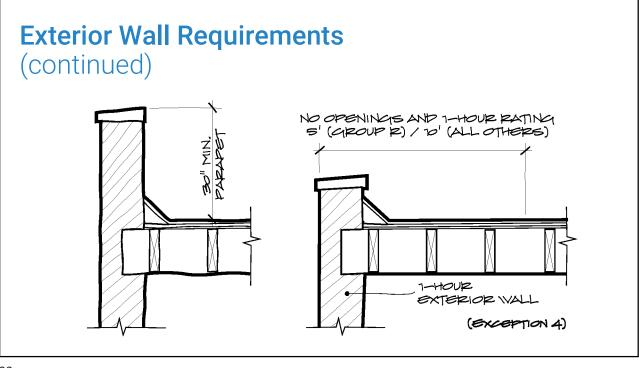


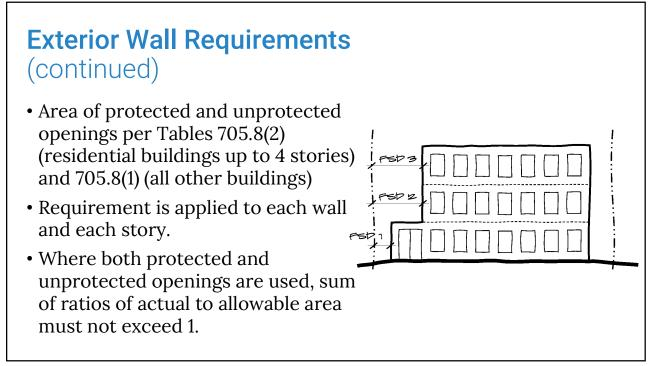
Self-Certification Permit Program - January

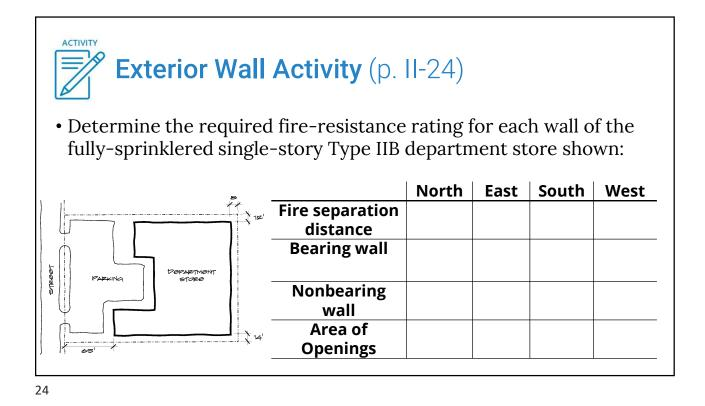


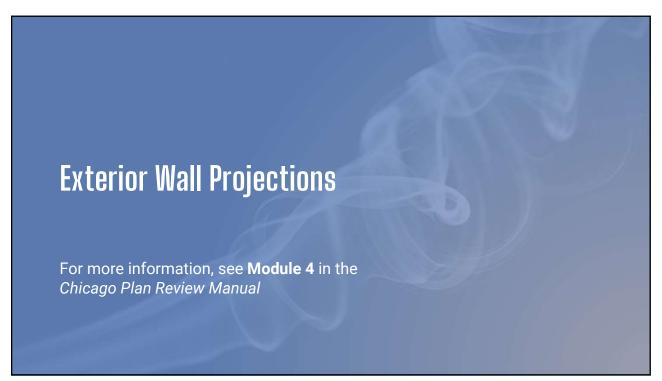
Exterior Wall Requirements (continued)

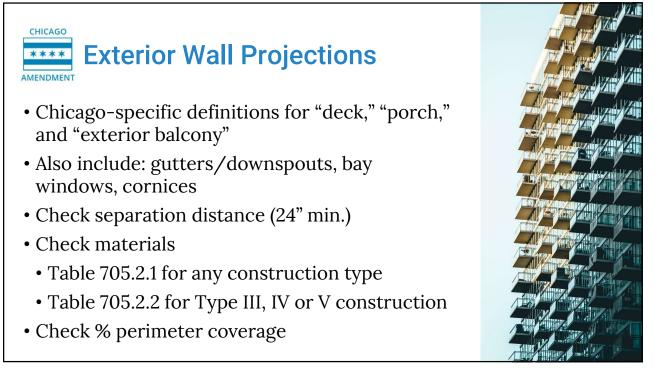
- When ducts and air transfer openings penetrate an exterior wall, they must be protected, unless exception applies.
 - Exception for foundation vents, residential kitchen and clothes dryer exhaust.
- 30" parapets are required, unless exception applies.
 - 5 exceptions, including FSD, building type/area, and rated roof construction
- Materials used to protect joints (such as expansion joints) must have a fire-resistance rating, but area doesn't count toward area of openings.











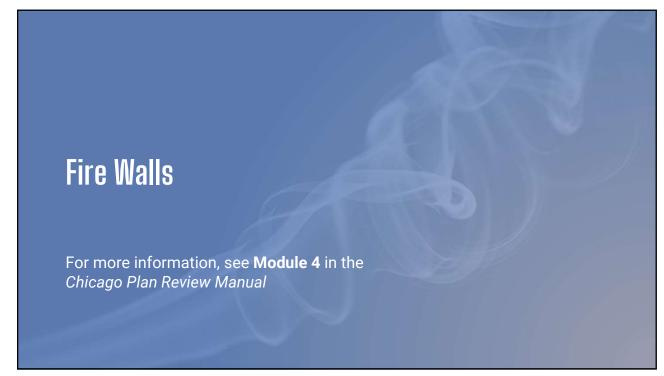
Exterior Wall Projection	ons (conti	nued)	
TABLE 705 PROJECTIONS FROM WALLS OF AN		ONSTRUCT	ON"		
	MATERIAL TYPE	Fire Separation Distance (feet) b			
Type of Projection		0 to less than 3	3 to less than 5	5 to less than 10	10 or greater
Cornices, eave overhangs, bay windows, oriel windows and similar deco-	U	No	Yes	Yes	Yes
rative projections on buildings not exceeding 40 feet in building height	Р	Yes	Yes	Yes	Yes
	U	No	No	No	No
Cornices, eave overhangs, bay windows, oriel windows and similar deco- rative projections on <i>buildings</i> greater than 40 feet in <i>building height</i>	Р	No	No	No	Yes
	PNC	Yes	Yes	Yes	Yes
Gutters and downspouts on buildings not exceeding 40 feet in building	U	No	Yes	Yes	Yes
height	UNC	Yes	Yes	Yes	Yes
Gutters and downspouts on buildings greater than 40 feet in building	U	No	No	No	No
height	UNC	Yes	Yes	Yes	Yes
Exterior balconies, each not exceeding 100 square feet in area, on build-	U	No	Yes	Yes	Yes
ings not exceeding 55 feet in building height	UNC	Yes	Yes	Yes	Yes
Entanian haloonian aanh nat anaaadina 100 aanana faat in anaa an huild	II	No	No	No	No

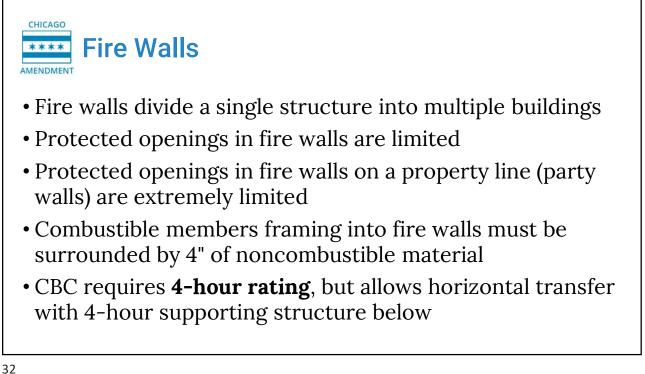
FOR EXAMPLE

Exterior Wall Projections (continued)

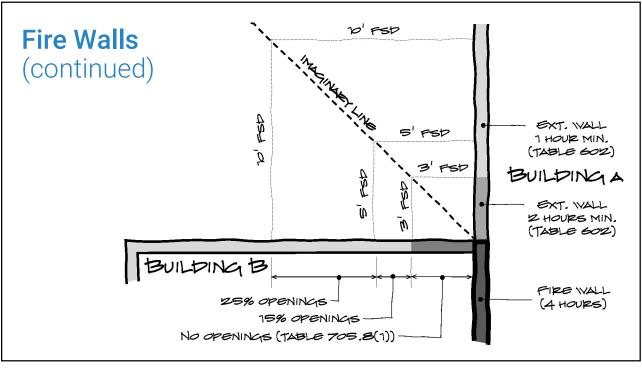
	MATERIAL TYPE	Fire Separation Distance (feet) ^b			
Type of Projection		0 to less than 3	3 to less than 5	5 to less than 10	10 or greater
Cornices, eave overhangs, bay windows, oriel windows and similar deco-	U	No	Yes	Yes	Yes
rative projections on buildings not exceeding 40 feet in building height	Р	Yes	Yes	Yes	Yes
	U	No	No	No	No
Cornices, eave overhangs, bay windows, oriel windows and similar deco- rative projections on <i>buildings</i> greater than 40 feet in <i>building height</i>	Р	No	No	No	Yes
auve projections on bundings greater than 40 rect in bunding nergin	PNC	Yes	Yes	Yes	Yes
Gutters and downspouts on buildings not exceeding 40 feet in building	U	No	Yes	Yes	Yes
height	UNC	Yes	Yes	Yes	Yes
Gutters and downspouts on buildings greater than 40 feet in building	U	No	No	No	No
height	UNC	Yes	Yes	Yes	Yes
Exterior balconies, each not exceeding 100 square feet in area, on build-	U	No	Yes	Yes	Yes
ings not exceeding 55 feet in building height	UNC	Yes	Yes	Yes	Yes
Extension haloonian anal not avaarding 100 aanona fast in anaa an huild	II	No	No	No	No

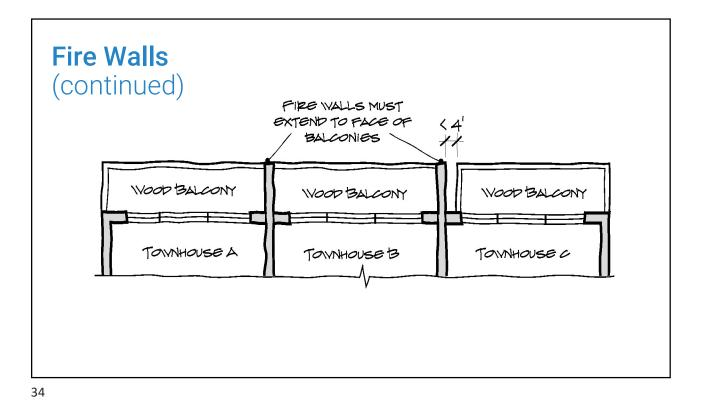
29

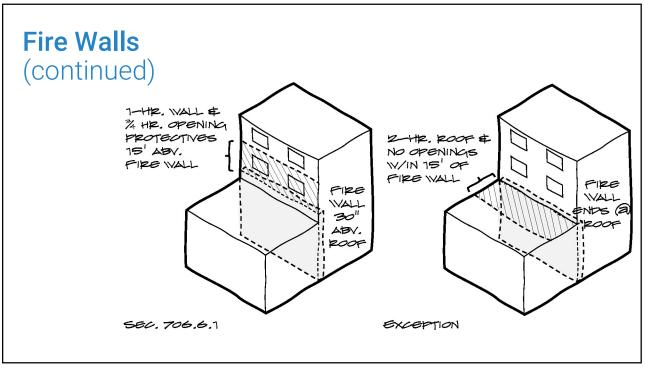


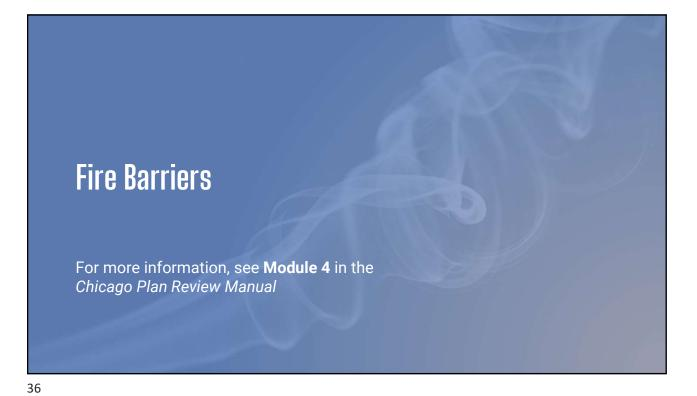




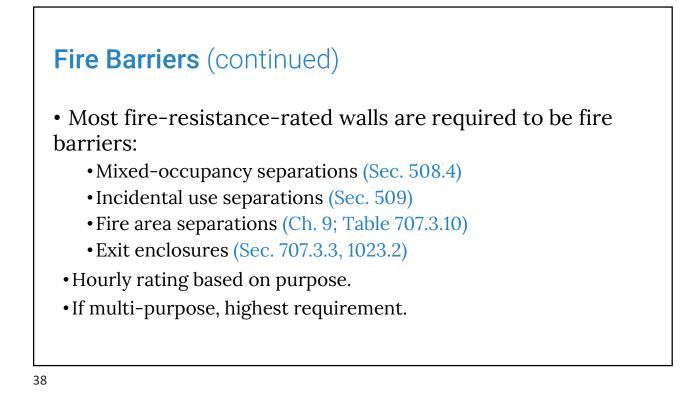


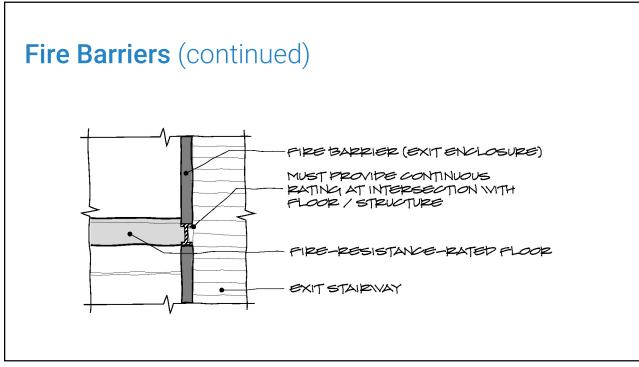


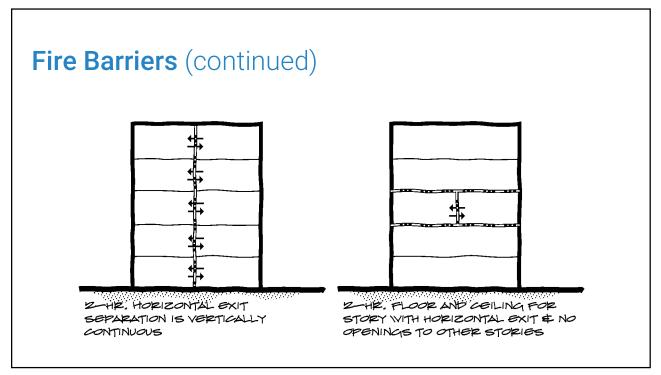


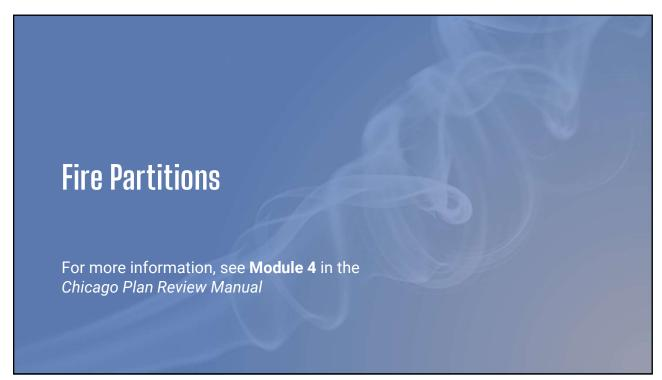


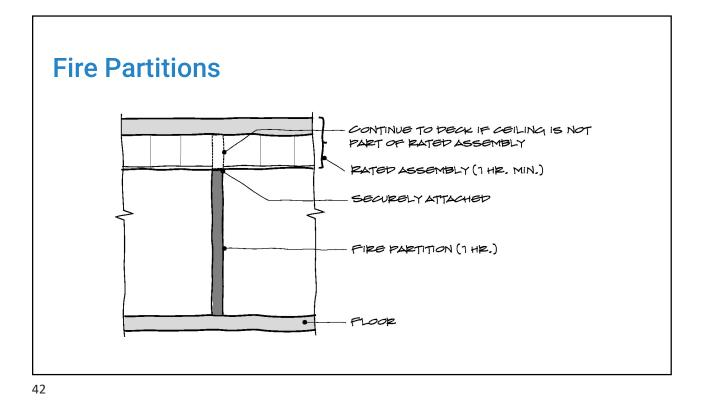
Fire Barriers

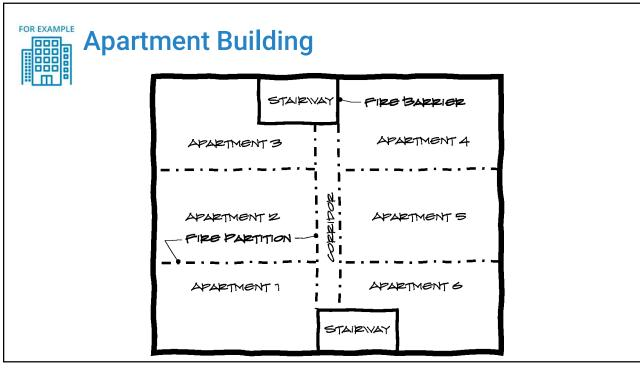


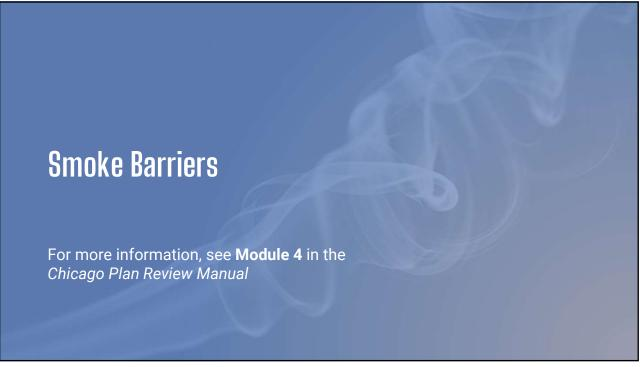










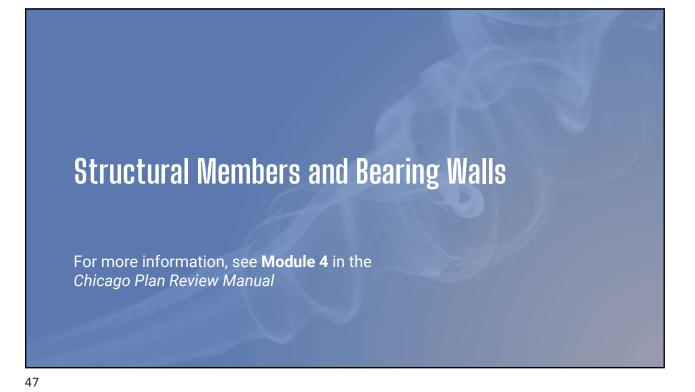


Smoke Barriers

- Smoke barriers are occasionally required by the code to resist the passage of smoke from one area to another. Smoke barriers will almost always also be required to have a 1-hour rating.
- In most cases, a smoke barrier is an enhanced form of fire barrier.
- Smoke barriers are required for:
- Underground buildings (Sec. 405)
- Group I-1, Condition 2

- Ambulatory care facilities
- Areas of refuge for accessible means of egress

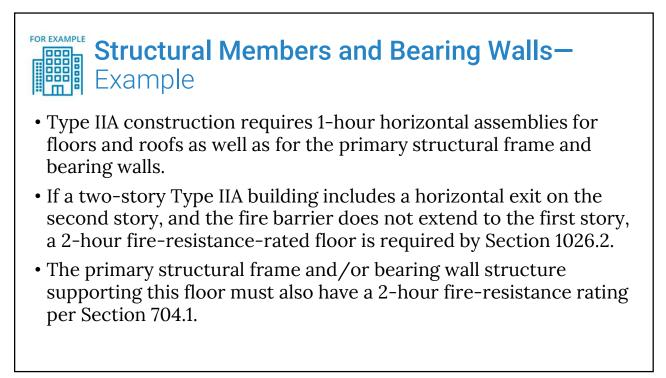
• Groups I-2 and I-3

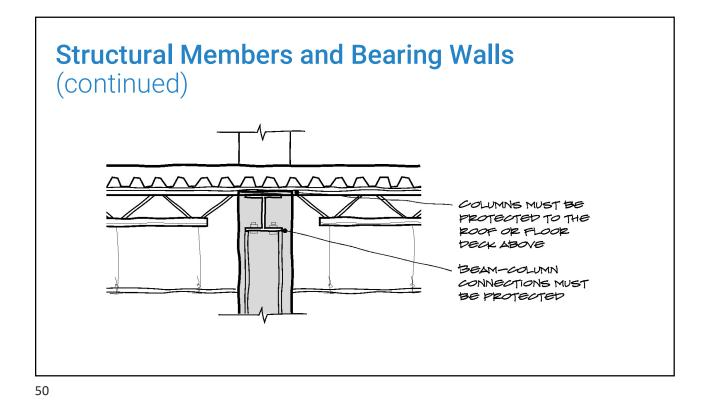


Structural Members and Bearing Walls

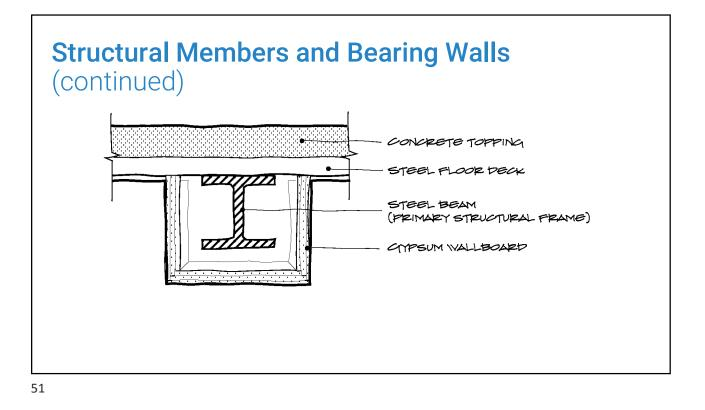
- Fire-resistance rating may be required for:
 - Primary structural frame
 - Bearing walls
 - Structural members supporting fireresistance-rated horizontal assemblies
- Fire-resistance design for structural members and interior bearing walls (not required as part of another fire-resistance rated assembly) does not require opening, joint, or penetration protection.

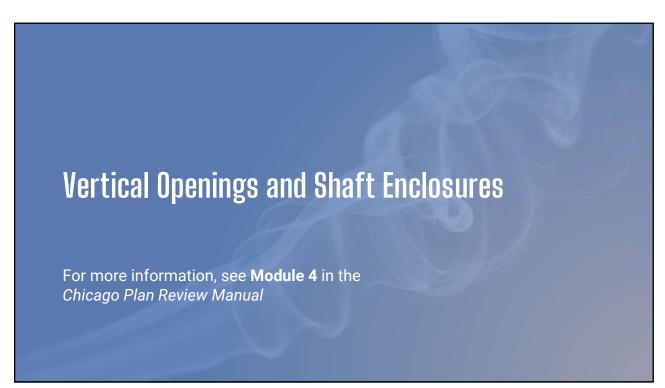






Self-Certification Permit Program - January 2022

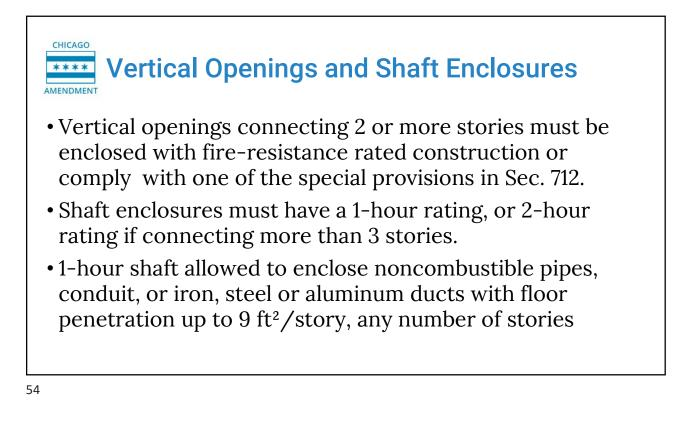


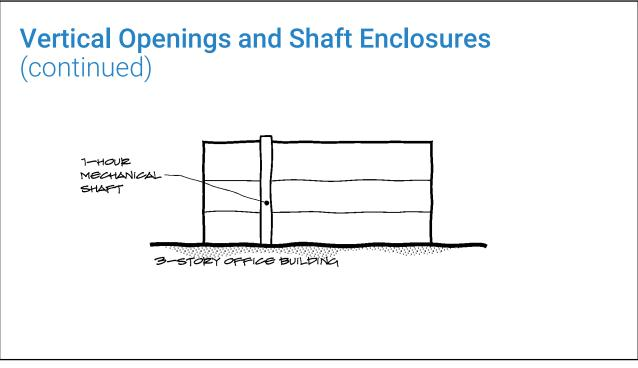


Vertical Openings and Shaft Enclosures

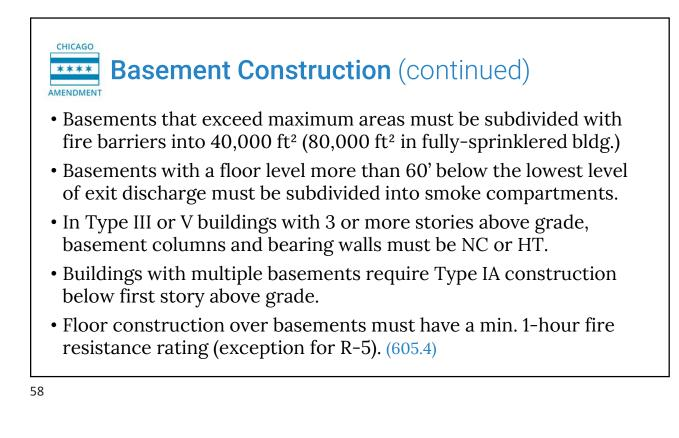
- Vertical openings connecting 2 or more stories must be enclosed with fireresistance rated construction or comply with one of the special provisions in Sec. 712.
- Shaft enclosures must have a 1-hour rating, or 2-hour rating if connecting more than 3 stories.

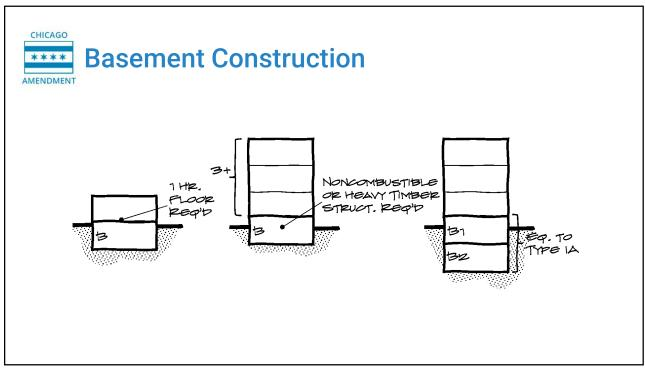


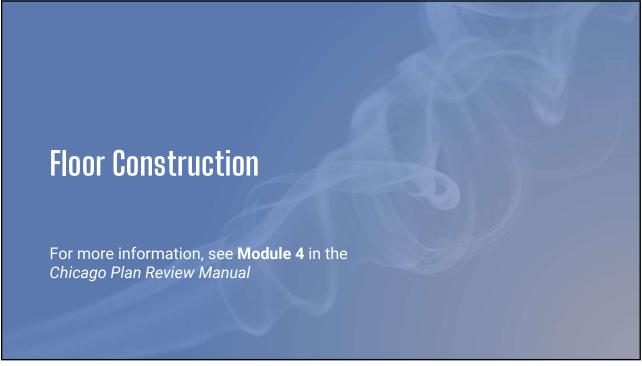






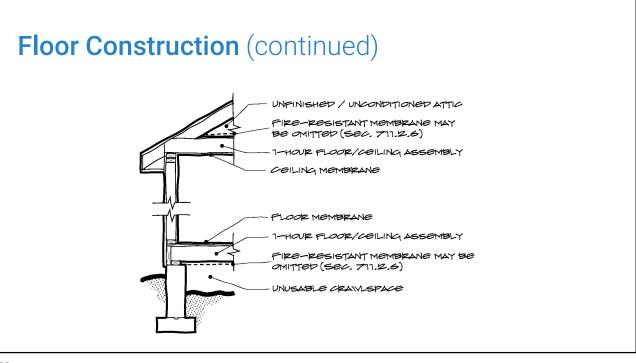


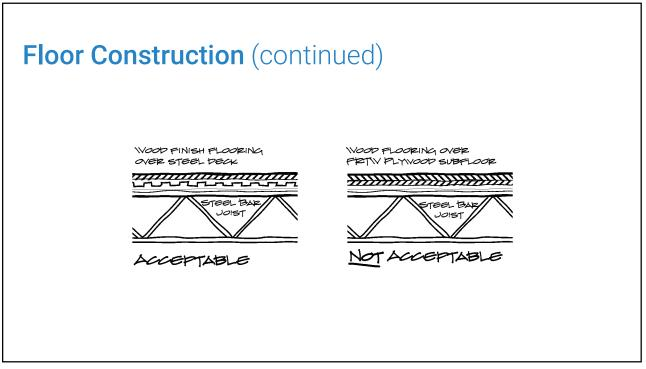


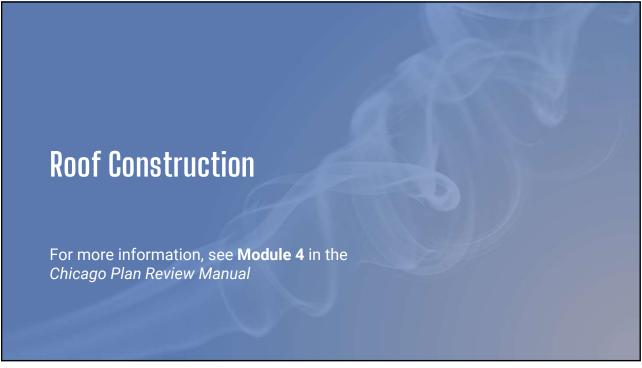


Floor Construction

- Rated floor/ceiling assemblies must meet the strictest rating required by:
 - Construction type
 - Occupancy separation
 - Fire area separation
 - Incidental use separation
- Exception for bottom membrane of floor/ceiling assembly over unusable space.
- All construction supporting floor/ceiling assembly must have same minimum rating.

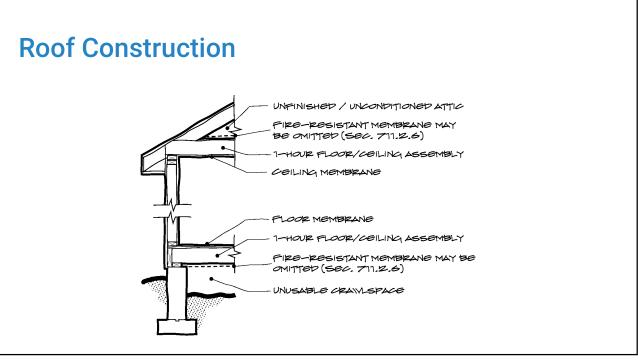


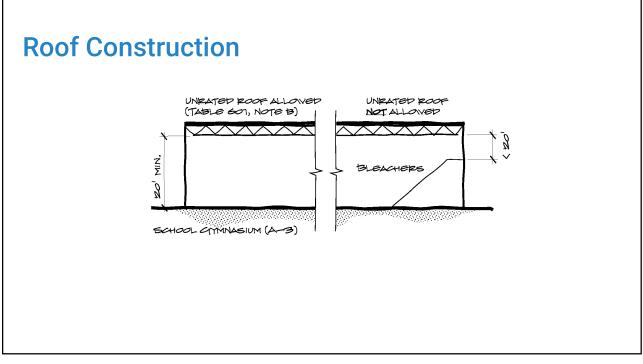


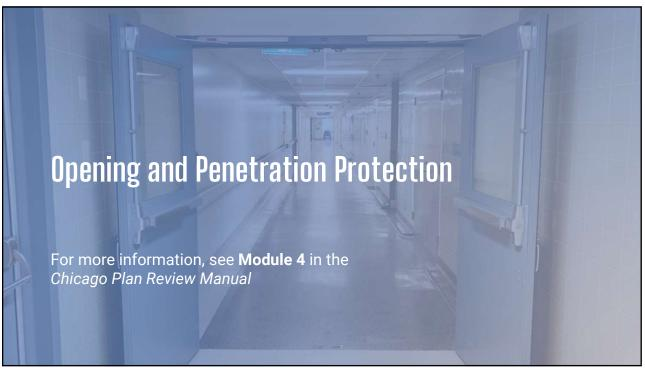


Roof Construction

- Roofs must have required fire-resistance rating.
 - No rating required for Type IIB, IIIB, or VB construction
 - Residential buildings ≤ 4 stories may be 30 min. (Table 601, note h)
- Roofs must have required fire-resistance rating.
- Exception for top membrane of floor/ceiling assembly below unusable attic space.
- Roof assemblies must be continuous.
 - Skylights allowed. (711.3.2)







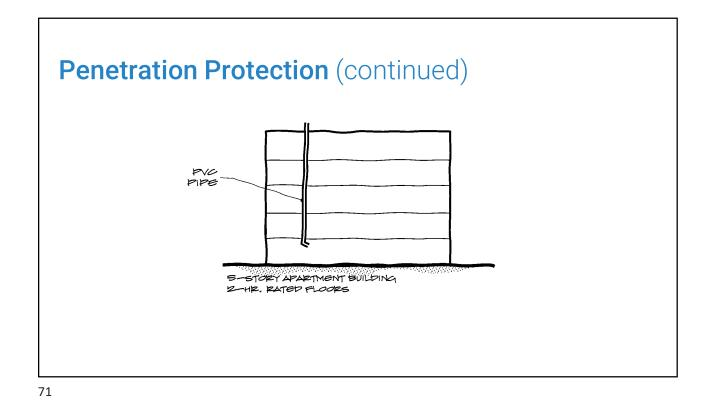
Opening Protectives

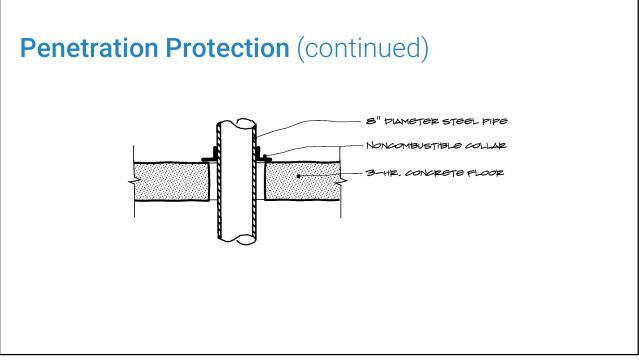
• Doors, windows, shutters, etc. in fire-resistance-rated wall/ partitions must have a fire protection rating based on type of element and required fire-resistance rating of element.

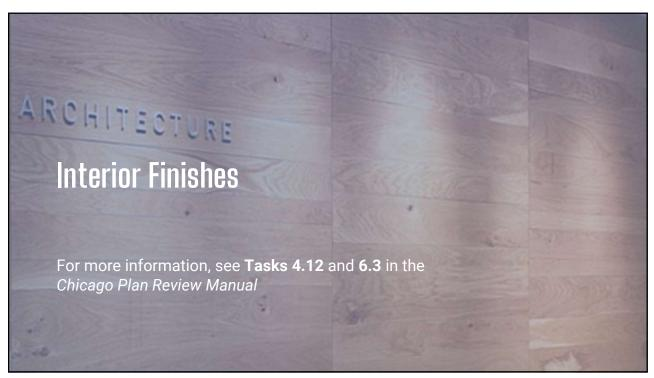
TYPE OF	TYPE OF WALL ASSEMBLY	ALL AND FIRE		FIRE-RATED	MINIMUM SIDELIGHT/ TRANSOM ASSEMBLY RATING (hours)		FIRE-RATED GLAZING MARKING SIDELIGHT/TRANSOM PANEL	
		SHUTTER ASSEMBLY RATING (hours)	PANEL SIZE ^b	GLAZING MARKING DOOR VISION PANEL ^{C.®}	Fire protection	Fire resistance	Fire protection	Fire resistance
	4	See Note f.	Not Permitted	Not Permitted	Not Permitted	NP	Not Permitted	NP
Fire walls and	4 ^g	3ª	100 sq. in.	D-H-W-240	Not Permitted	4	Not Permitted	W-240
fire barriers	3	3ª	100 sq. in.	D-H-W-180	Not Permitted	3	Not Permitted	W-180
having a required fire-resistance rating greater than 1 hour	2	11/2	100 sq. in. ^b	< 100 sq. in. = D-H-90 >100 sq. in.= D-H-W-90	Not Permitted	2	Not Permitted	W-120
than 1 hour	11/2	11/2	100 sq. in. ^b	< 100 sq. in. = D-H-90 >100 sq. in.= D-H-W-90	Not Permitted	11/2	Not Permitted	W-90
Enclosures for	1							



- Protection required when pipes, conduit, ducts, etc. penetrate a fire-resistance rated assembly.
- Different rules for horizontal and vertical assemblies.
- Different rules for membrane penetrations and through penetrations.
- Different rules for air transfer openings.
- Helpful chart on p. II-84 of Manual.
- Penetrations of exit enclosures limited to essential openings!



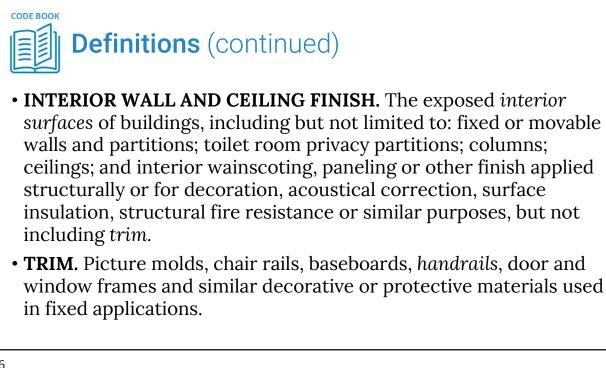






- **INTERIOR FINISH.** Interior finish includes interior wall and ceiling finish and interior floor finish.
- **INTERIOR FLOOR FINISH.** The exposed floor surfaces of buildings including coverings applied over a finished floor or *stair*, including risers.
- **INTERIOR FLOOR-WALL BASE**. Interior floor finish trim used to provide a functional or decorative border at the intersection of walls and floors.







- Most interior wall and ceiling finish materials must be classified (based on flame spread and smoke development) as either Class A, Class B, or Class C based on testing.
- The code also allows wall coverings to be tested to NFPA 286, which is deemed equivalent to a Class A rating.
- Interior finishes must be as specified in Table 803.13.
- (This requirement does not apply to material with a thickness less than 0.036 inches—excluding paint and wallpaper)

GROUP	5	SPRINKLERED ^I		NONSPRINKLERED				
	Interior exit stairways and ramps and exit passageways ^a	Corridors and enclosure for exit access stairways and ramps	Rooms and enclosed spaces°	Interior exit stairways and ramps and exit passageways ^a	Corridors and enclosure for exit access stairways and ramps	Rooms and enclosed spaces°		
A-1 & A-2	A	В	С	А	А	Be		
A-3, A-4, A-5	A	В	С	А	А	С		
B, E, M, R-1	А	C ^m	С	А	В	С		
R-4	В	С	С	А	В	В		
F	A	С	С	A	С	С		
Н	A	В	C ^g	А	А	В		
I-1	A	С	С	А	В	В		
I-2	A	В	$\mathrm{B}^{\mathrm{h,i}}$	А	А	А		
I-3	А	A ^j	С	А	А	В		
I-4	А	В	B ^{h, i}	А	А	В		
R-2	А	С	С	А	В	С		
R-3, R-5	С	С	С	С	С	С		
S	А	С	С	А	В	С		

			NG FINISH REQ	UIREMENTS BY OCCUPA			
GROUP	Interior exit stairways and ramps and exit passageways ^a	Corridors and enclosure for exit access stairways and ramps	Rooms and enclosed spaces°	passageways ^a	clered		
-1 & A-2		В	С	🔁 Librar	y (Group	A-3)	
-3, A-4, A-5	А	В	С	A		C	
, E, M, R-1	A	C ^m	С	A			
-4	В	С	С	📃 🔹 Readii	ng room		
	A	<u> </u>	С	A	С		
Ι	А	В	C ^g	A.			
-1	А	С	С	🔹 Corric	 Corridor B 		
-2	А	В	B ^{h, i}	А			
-3	А	Aj	С	A.	A		
4	А	В	B ^{h, i}	Exit stairs A			
-2	A	С	С	A.			
-3, R-5	С	С	С	C			
	A	С	С	A			

Interior Wall and Ceiling Finishes (continued)

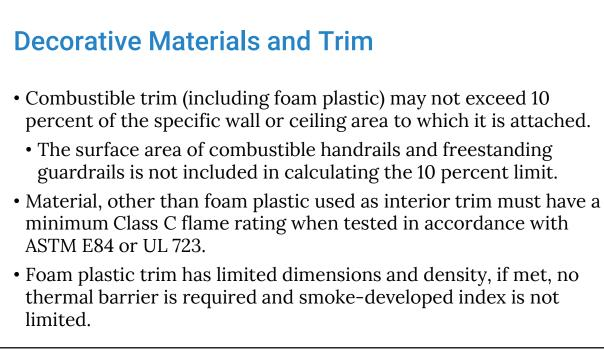
- Textile and expanded vinyl wall coverings and ceiling coverings have additional requirements
- High-density polyethylene (HDPE) and polypropylene (PP) wall coverings must be tested under special standard
- Additional testing requirements apply to:
 - Site-fabricated stretch systems
 - Laminated finishes over wood/combustible substrates
 - Site-applied wood facings and veneers
- Additional rules apply to finishes on fire-resistance rated assemblies.

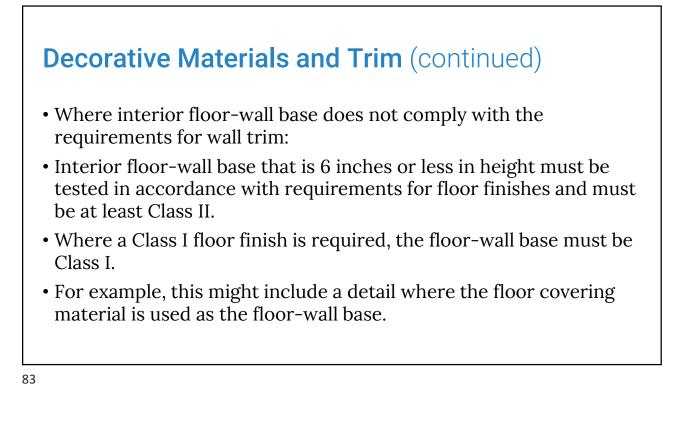
Interior Floor Finishes

- Traditional floor finish and floor covering materials that are not comprised of fibers, such as wood, vinyl, linoleum or terrazzo, and resilient floor covering, are not subject to any special fire performance requirements.
- Fibrous floor finishes in exits and exit discharge vestibules/lobbies must be Class I.
- Floor finishes in other areas must be Class I, Class II or meet the CPSC "pill test" per Sec. 804.4.



81



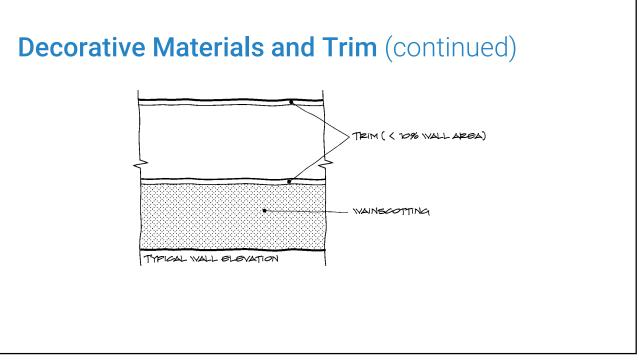


Decorative Materials and Trim (continued)

Decorative Materials

• In Group A, B, E, I, M and R-1 occupancies and in Group R-2 dormitories, curtains, draperies, fabric hangings, and similar combustible decorative materials suspended from walls or ceilings must meet the flame propagation performance criteria of NFPA 701, Test 1 or Test 2, or exhibit a maximum heat release rate of 100 kW when tested per NFPA 289 with a 20 kW ignition source.





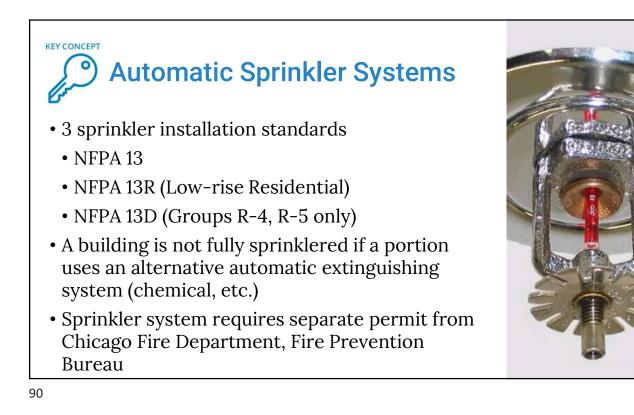


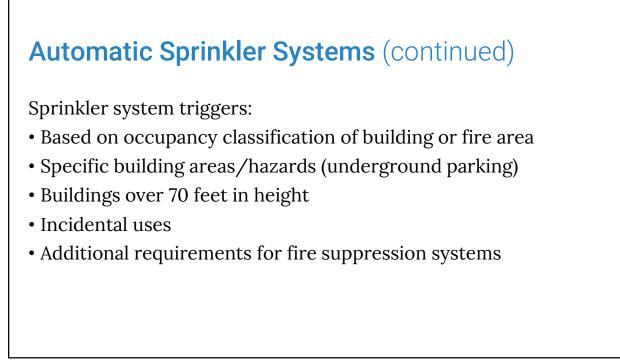
About Fire Protection and Life Safety Systems

- Fire protection and life safety systems (active protection) may be required by the code or required to take advantage of trade offs in the code.
- Sprinkler and standpipe systems require an additional permit issued by the Chicago Fire Department based on shop drawing review.
- Fire alarm systems require an additional permit from the Department of Buildings based on shop drawings.
- Adequate space and clearances must be provided for systems.

88







KEY CONCEPT	Fire	Areas
-------------	------	-------

A fire area separation is not the same as a mixed-occupancy separation. The required fire-resistance rating for fire area separations is in Table 707.3.10:

TABLE 707.3.10 FIRE-RESISTANCE RATING REQUIREMENTS FOR FIRE BARRIERS OR HORIZONTAL ASSEMBLIES BETWEEN FIRE AREAS

OCCUPANCY GROUP	FIRE-RESISTANCE RATING (hours)	
H-1, H-2	4	
F-1, H-3, S-1	3	
A, B, E, F-2, H-4, H-5, I, M, R, S-2, U	2	

92

Automatic Sprinkler Systems (continued)

Occupancy-based Automatic Sprinkler System Requirements			
Occupancy	Fire Area	Occupant Load	Stories Above /
	(ft ²)	(persons)	Below Grade
A-1, A-3, A-4 ^{a, e}	> 12,000	300	—
A-2 ^{a, e}	> 12,000	300 / 100 ^j	-
A-3 ^{d, e} (exhibition	> 5,000		
area)	> 3,000	_	_
A-5 ^{a, b, c}	> 1,000	—	-
B ^f (ambulatory care)	—	—	1/1 ^g
B (telephone	Note h –		
exchange)			_

Automatic Sprinkler Systems (continued)				
Occupancy-based	Occupancy-based Automatic Sprinkler System Requirements			
Occupancy	Fire Area	Occupant Load	Stories Above /	
	(ft ²)	(persons)	Below Grade	
E-1 ^{d, i}	> 7,200	—	—	
E-2	Note h	—	—	
F-1 ^k (general)	> 12,000	—	3 / NA	
F-1 ^k (upholstery, woodworking)	> 2,500	_	_	
F (electricity generation)	Note h	_	_	
H	Note h	—	—	

Automatic Sprinkler Systems (continued)

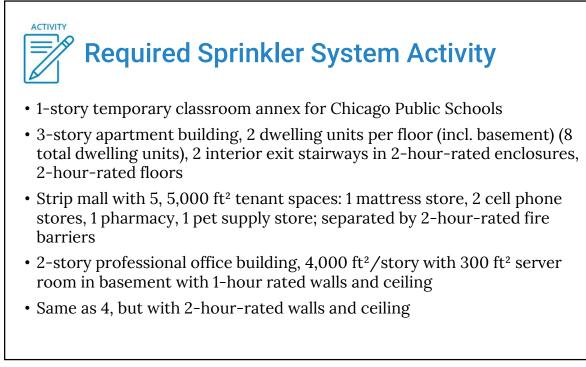
Occupancy-based Automatic Sprinkler System Requirements			
	Fire Area	Occupant Load	Stories Above /
Occupancy	Decupancy (ft^2) (persons	(persons)	Below Grade
Ι	Note h	—	—
M ^k (general)	> 12,000	—	3/1
M ^k (upholstered furniture)	> 5,000	—	_
R-1, R-2, R-3, R-4	Note h	—	_

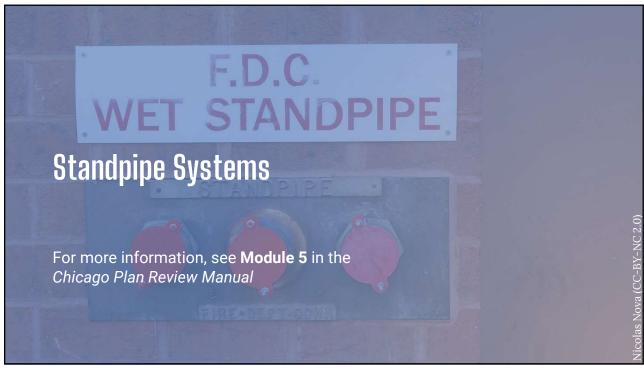
- Never required for R-5
- Limited exception for R-2 (903.2.8, Exception 1)

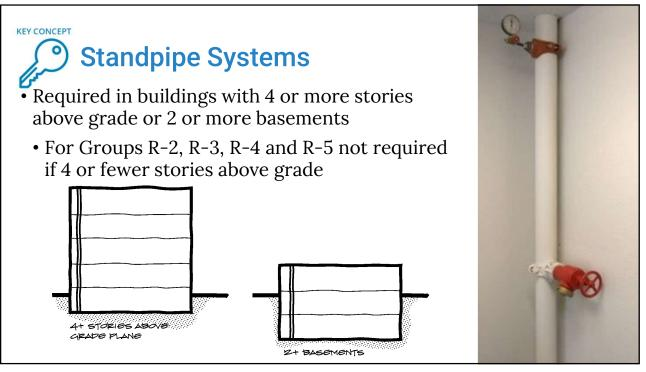
Occupancy-based Automatic Sprinkler System Requirements			
Occupancy	Fire Area	Occupant Load	Stories Above /
	(ft ²)	(persons)	Below Grade
S-1 ^{k, m} (general)	> 12,000	—	3 / NA
S-1 ^k (commercial vehicles)	> 5,000	_	3 / NA
S-1 ^k (upholstered furniture)	> 5,000	_	3 / NA
S-1 ^{k,1} (repair garage)	> 12,000	_	2/1
S-2 (general)	> 12,000	—	1
S-2 ⁿ (parking garage)	> 12,000	_	NA / 1

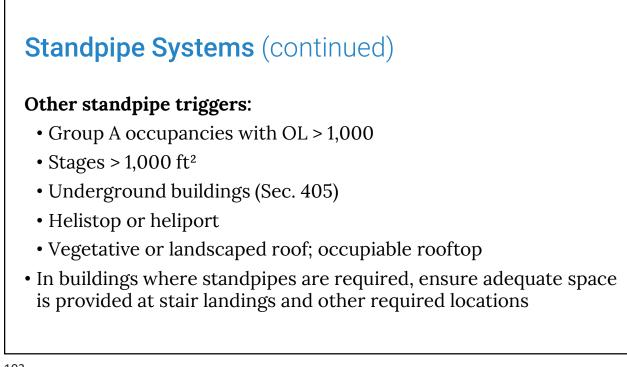
Automatic Sprinkler Systems (continued)

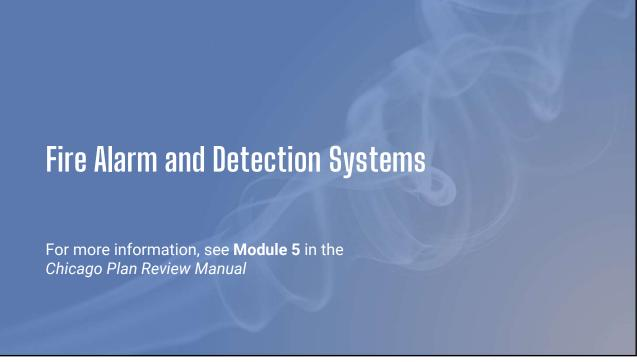
- Specific hazards:
 - Stories without openings / basements
 - Rubbish and linen chutes
 - Shops and storerooms
 - Telecommunication equipment areas > 150 ft²
- Incidental uses (Table 509)
- Additional required suppression systems (Table 903.2.11.8)











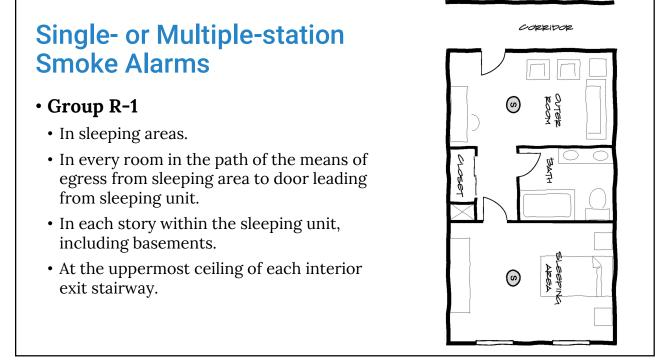
Fire Alarm and Detection Systems

- **Manual** Relies on manual fire alarm boxes or pull stations to activate a notification sequence.
- Automatic Relies on input from devices that detect smoke or heat without occupant interaction or my activate based on waterflow.
- **Presignal-type** Does not automatically initiate occupant notification throughout the building; notifies trained personnel at constantlyattended location. Required in high-rise buildings by the Chicago Fire Department.





- Manual fire alarm system requirements summarized in Table on p. II-130 of *Manual*.
- Where code allows elimination of pull stations throughout building (usually due to sprinklers), pull stations must still be installed at each exit on the level of exit discharge. (907.2)



Single- or Multiple-station Smoke Alarms (continued)

Groups R-2, R-3, R-4 and R-5

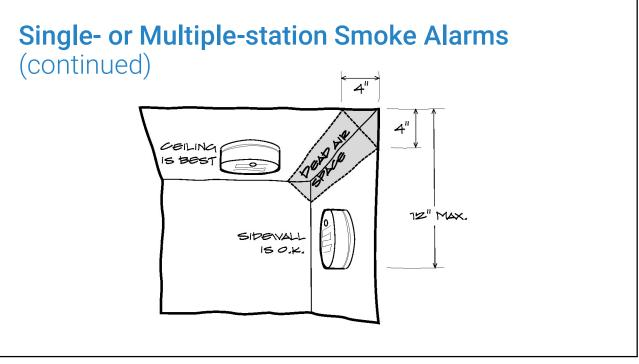
- On ceiling or wall outside of and within 15 feet of each room used for sleeping.
- In each room used for sleeping.
- In each story within a dwelling unit, including basements but not including crawl spaces and uninhabitable attics.
- At the uppermost ceiling of each interior exit stairway.



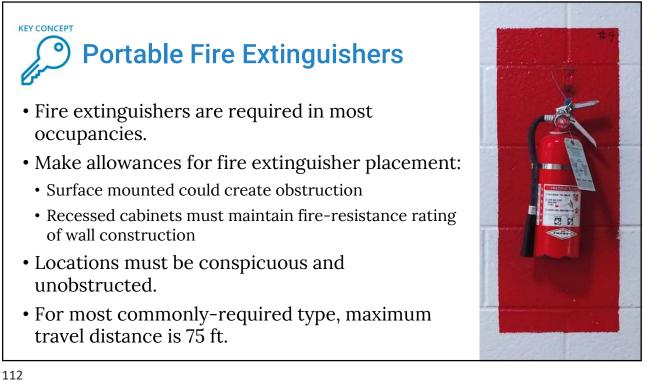
108

Single- or Multiple-station Smoke Alarms (continued)

- Where more than one smoke alarm is required to be installed within an individual dwelling unit or sleeping unit in Group R or I-1 occupancies, the smoke alarms must be interconnected in such a manner that the activation of one alarm will activate all of the alarms in the individual unit.
 - Physical interconnection of smoke alarms is not required where listed wireless alarms are installed and all alarms sound upon activation of one alarm.
- Limits on placement of certain types of smoke alarms near cooking appliances, bathrooms.

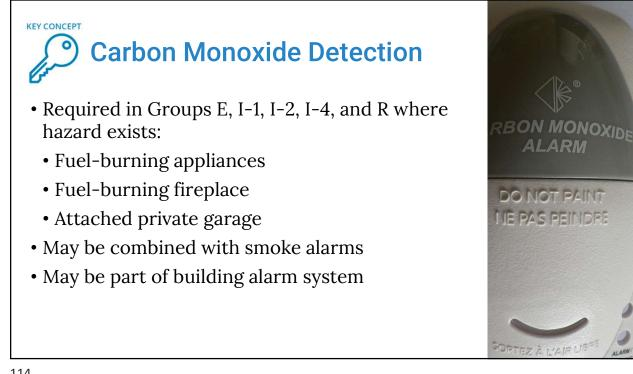


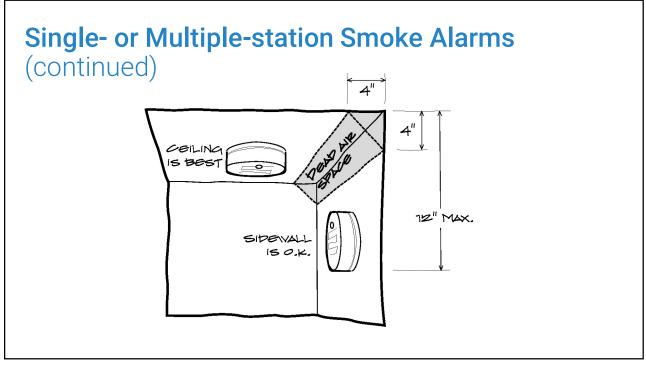




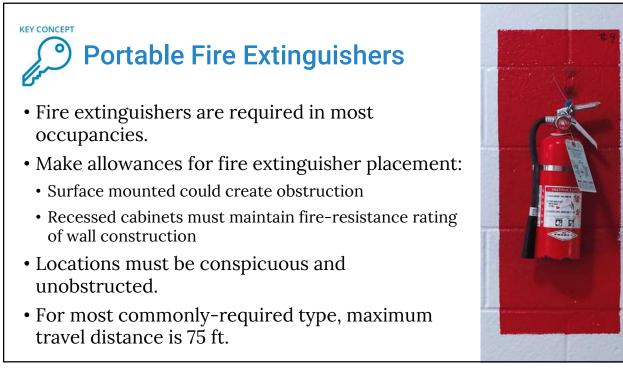




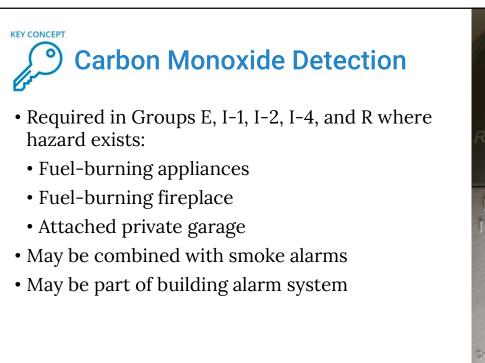












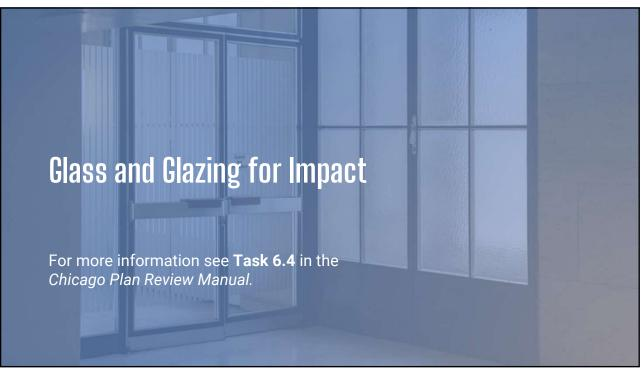


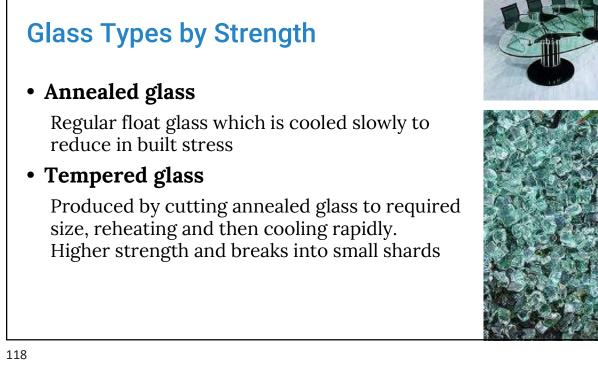


115









Glass Types by Strength

- Laminated glass
 - Sandwich of multiple layers of glass with PVB interlayer.
 - Suitable for security applications as glass stays in place.



119

Glass Identification

2403.1 Identification. Each pane shall bear the manufacturer's *mark* designating the type and thickness of the glass or glazing material. The identification shall not be omitted unless *approved* and an affidavit is furnished by the glazing contractor certifying that each light is glazed in accordance with *permitted construction documents* that comply with the provisions of this chapter. Safety glazing shall be identified in accordance with Section 2406.3.

Each pane of tempered glass, except tempered spandrel glass, shall be permanently identified by the manufacturer. The identification *mark* shall be acid etched, sand blasted, ceramic fired, laser etched, embossed or of a type that, once applied, cannot be removed without being destroyed.

Tempered spandrel glass shall be provided with a removable paper marking by the manufacturer.



2403.2 Glass supports. Where one or more sides of any pane of glass are not firmly supported, or are subjected to unusual load conditions, detailed *construction documents*, detailed shop drawings and analysis or test data ensuring safe performance for the specific installation shall be prepared by a *registered design professional*.


2403.3 Framing. To be considered firmly supported, the framing members for each individual pane of glass shall be designed so the deflection of the edge of the glass perpendicular to the glass pane shall not exceed $1/_{175}$ of the glass edge length or $3/_4$ inch (19.1 mm), whichever is less, when subjected to the larger of the positive or negative load where loads are combined as specified in Section 1605.

2403.4 Interior glazed areas. Where interior glazing is installed adjacent to a walking surface, the differential deflection of two adjacent unsupported edges shall be not greater than the thickness of the panels when a force of 50 pounds per linear foot (plf) (730 N/m) is applied horizontally to one panel at any point up to 42 inches (1067 mm) above the walking surface.

121

Hazardous Locations

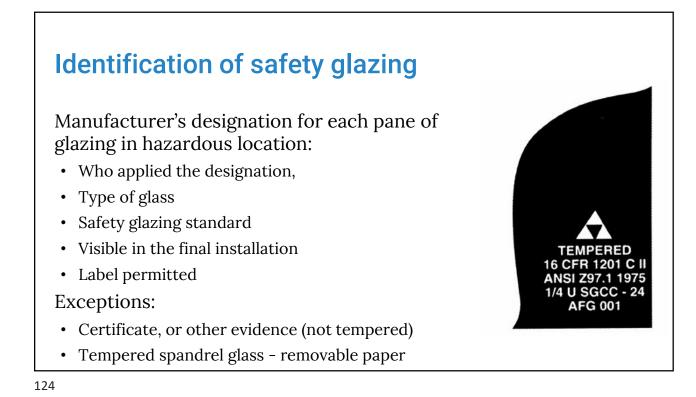
- Section 2406.1 Human impact loads
- Section 2406.2 Impact test
- Section 2406.3 Identification
- Sections 2406.4 Hazardous Locations
- Section 2407 Glass in Handrails and Guards
- Section 2408 Glazing in Athletic Facilities
- Section 2409 Glass in Walkways, Elevator Hoistways and Elevator Cabs




Human Impact Loads

Glazed areas, including glass mirrors, in hazardous must comply with Sections 2406.1.1 – 2406.1.4 except:

- Mirrors and other glass panels mounted or hung on a surface that provides a continuous backing support.
- Glass unit masonry
- IBC: Plastic glazing shall meet the weathering requirements of ANSI Z97.1.









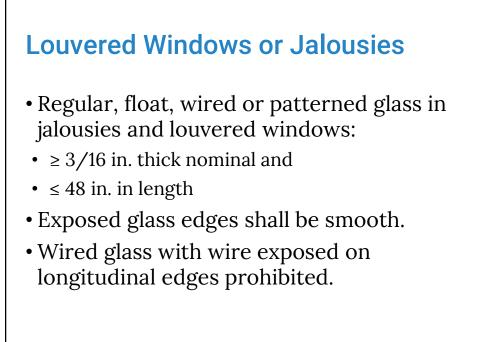
- Except as indicated in Section 2406.3.1, each pane of safety glazing installed in hazardous locations shall be identified by:
- Manufacturer's designation specifying who applied the designation,
- Manufacturer or installer and the safety glazing standard with which it complies.
- The designation shall be acid etched, sand blasted, ceramic fired, laser etched, embossed or, when applied, cannot be removed in one piece.



Multiple Pane Assemblies

Multipane glazed assemblies having individual panes not exceeding 1 square foot exposed areas shall have at least one pane marked as indicated in Section 2406.3.

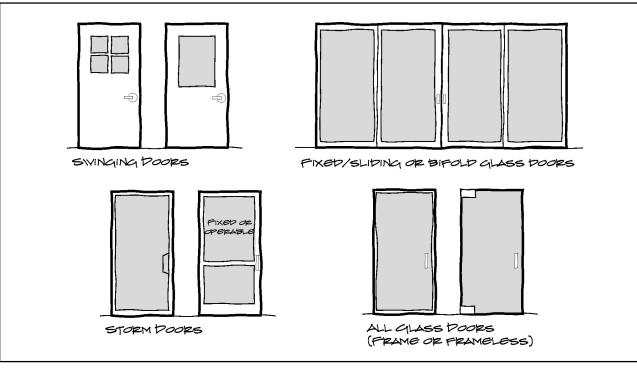
Other panes shall be marked "CPSC 16 CFR Part 1201" or "ANSI Z97.1," as appropriate.

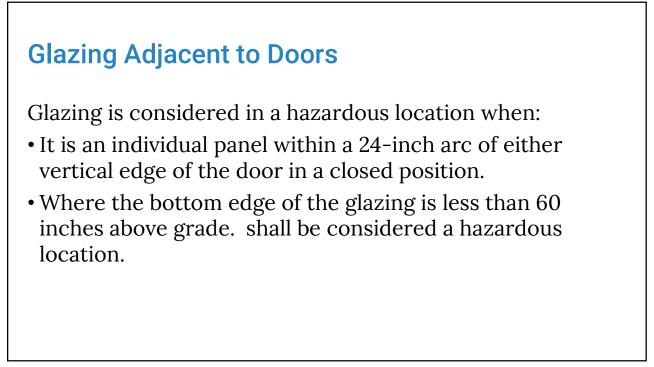


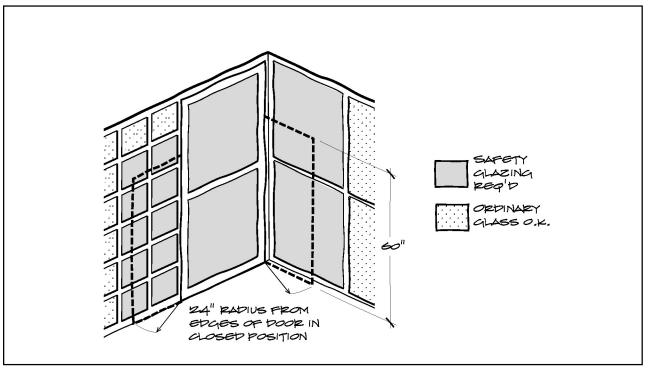


Doors

- Glazing in fixed and operable panels of swinging, sliding and bi-fold doors are considered a hazardous location.
- Exceptions:
 - Glazed openings where a 3-in.-diameter sphere cannot pass through
 - Decorative glazing
 - Curved glazed panels in revolving doors
 - Commercial refrigerated cabinet glazed doors













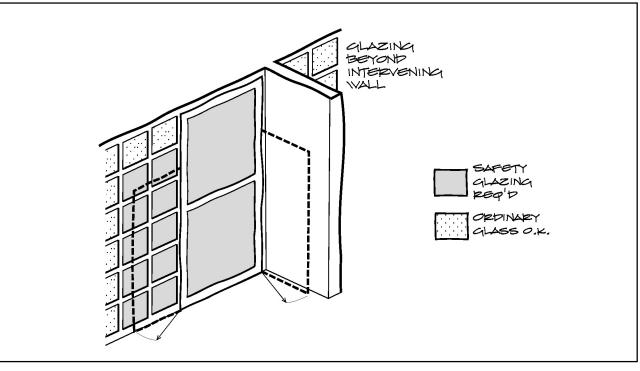


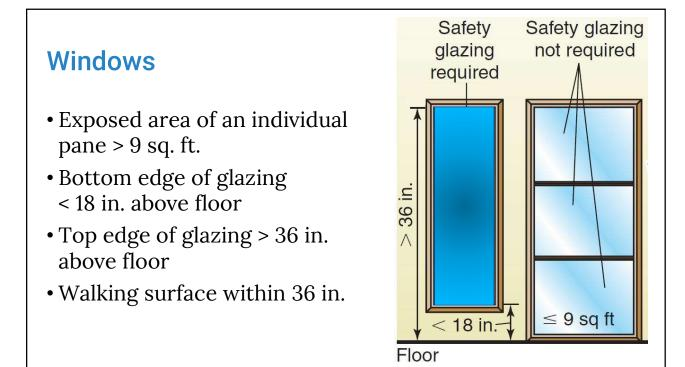


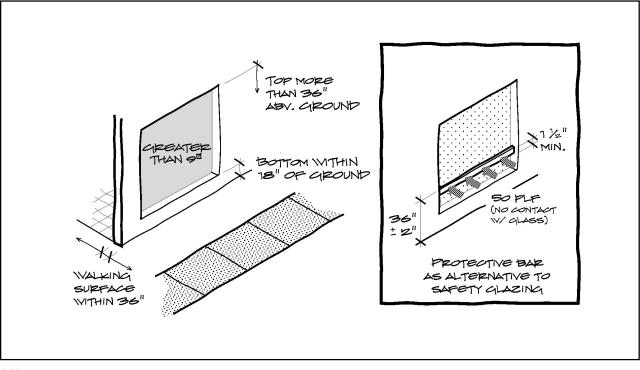


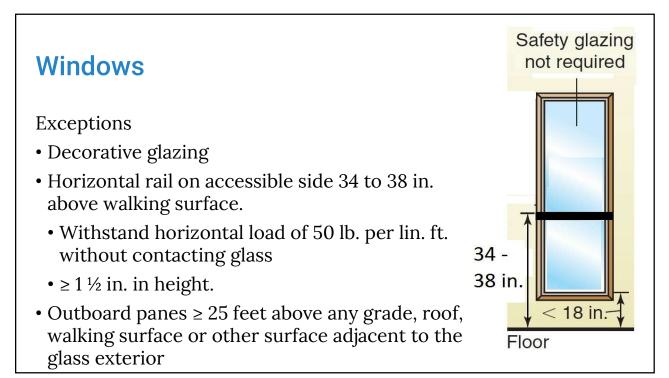


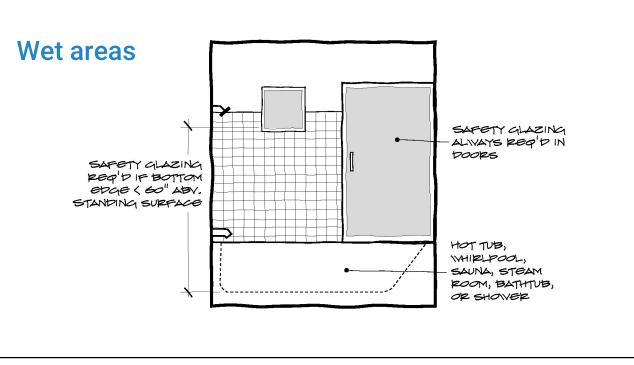


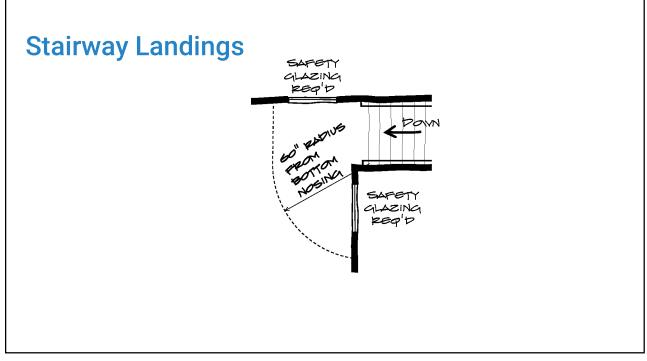


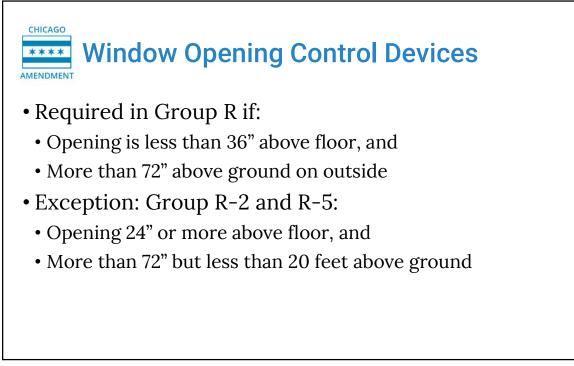


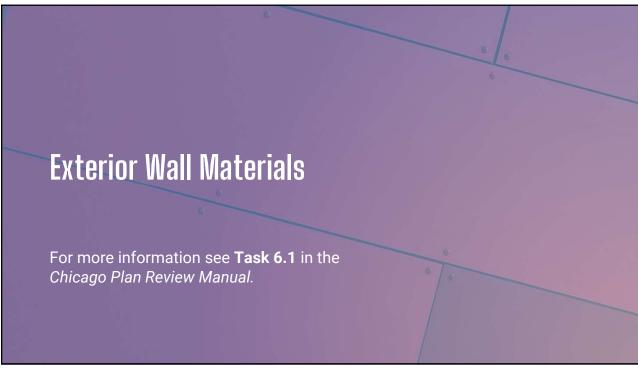








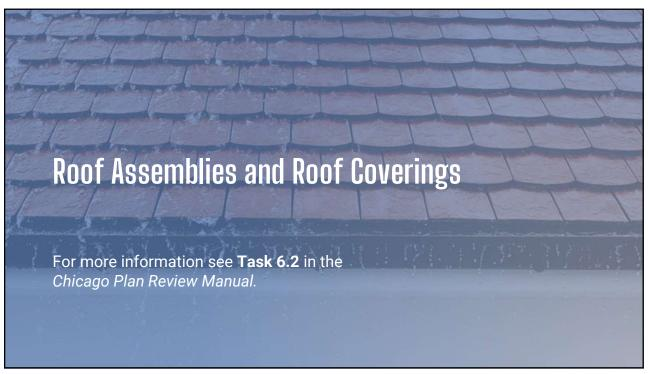




Exterior Wall Materials

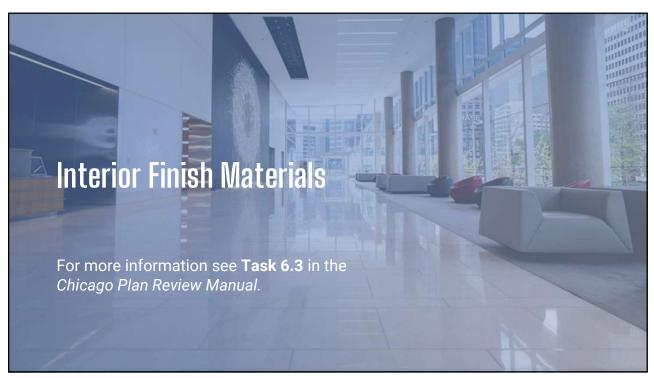
- Check weather resistance
 - Weather protection details
 - Material standards
- Check combustibility and fire propagation
 - Combustible water-resistive barrier
 - Foam plastic insulation
 - Metal composite materials (MCM)
 - EIFS
 - High pressure laminate (HPL)
 - Other combustible exterior wall coverings

148





- Roof covering classification
- Roof covering details
- Ballasted roofs
- Materials for occupiable rooftops
- Vegetative roofs





Other Nonstructural Material Requirements For more information see Task 6.5 in the Chicago Plan Review Manual.

Other Nonstructural Material Requirements

- Foundations
 - Dampproofing or waterproofing
 - Slab conditions
- Single-wythe masonry exterior walls
- Cold-formed steel design requirements
- Wood products
 - Fire-retardant treated wood (FRTW)
 - Heavy timber (and mass timber)