Plaza: Sunnyside Mall



Square Footage: 4,320

Average daily traffic: 29,400

Distance to CTA bus shelter (in miles):

Utilities/features: None







Plaza: Racine



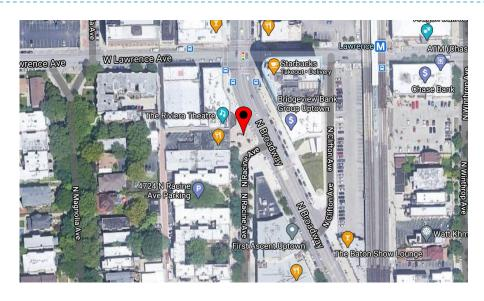
Square Footage: 1,015

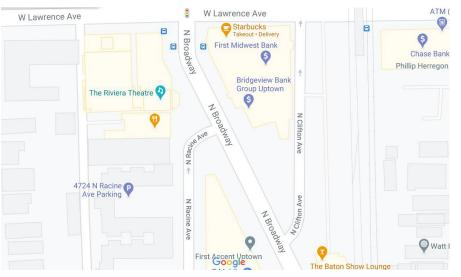
Average daily traffic: 21,600

Distance to CTA bus shelter (in miles):

0.0 (across street)

Utilities/features: None







Plaza: Lawrence-Lincoln-Western



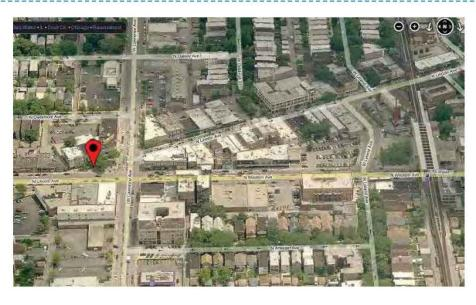
Square Footage: **3,485**

Average daily traffic: **79,100**

Distance to CTA bus shelter (in miles):

0 (on the plaza)

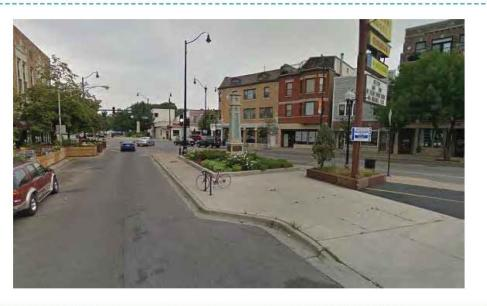
Utilities/features: Water, electric, fountain, irrigation







Plaza: Leavitt-Lincoln-Montrose



Square Footage: **1,865**

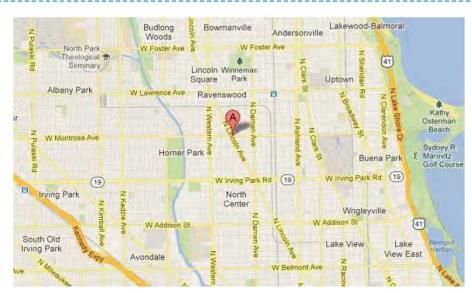
Average daily traffic: **30,500**

Distance to CTA bus shelter (in miles):

0 (on the plaza)

Utilities/features: Water, electric, irrigation







Plaza: Northcenter



Square Footage:

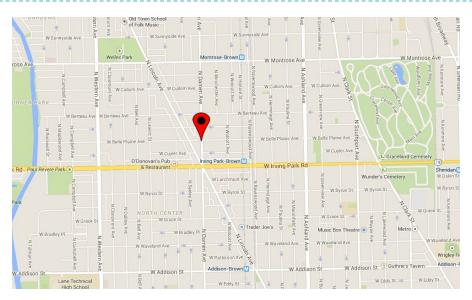
Average daily traffic:

Distance to CTA bus shelter (in miles):

0 (on the plaza)

Utilities/features:







Plaza: Lincoln Central Park




Square Footage: **10,000**

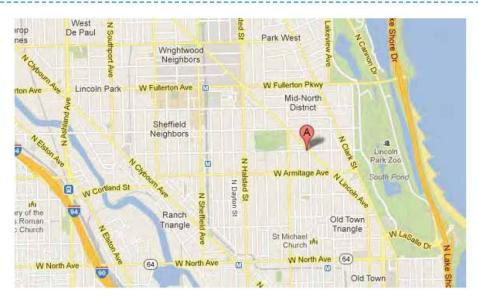
Average daily traffic: **14,400**

Distance to CTA bus shelter (in miles):

0 (on the plaza)

Utilities/features: Water, electric, fountain







Plaza: Mohawk-Wisconsin



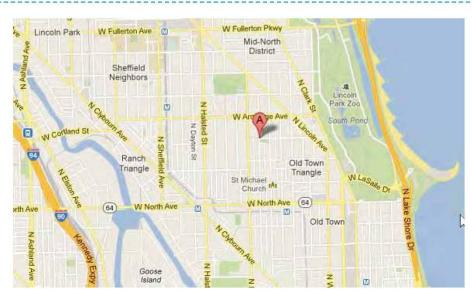
Square Footage: **11,330**

Average daily traffic: **10,000**

Distance to CTA bus shelter (in miles): **0.4**

Utilities/features: None







Plaza: Wisconsin Mall



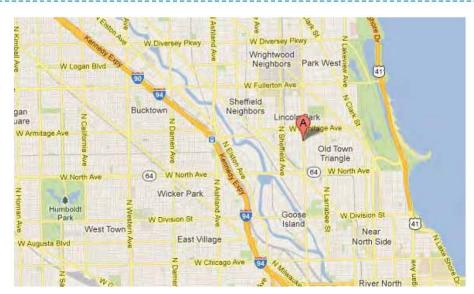
Square Footage: **7,840**

Average daily traffic: **8,600**

Distance to CTA bus shelter (in miles): **0.5**

Utilities/features: None







Plaza: Ogden Mall



Square Footage: Not Available

Average daily traffic: Not available

Distance to CTA bus shelter (in miles): 0.1

Utilities/features: None







Plaza: Burton Plaza



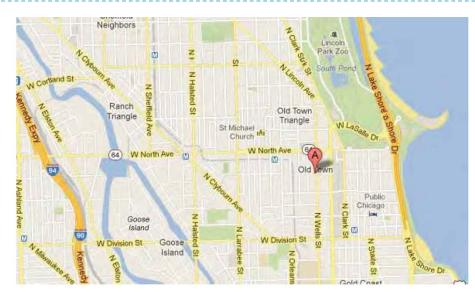
Square Footage: 6,300

Average daily traffic: 17,770

Distance to CTA bus 0.2 shelter (in miles):

Utilities/features: Water, electric, fountain







Plaza: Woodard Plaza



Square Footage: **2,979**

Average daily traffic: **12,800**

Distance to CTA bus shelter (in miles): **0.0 (a**

0.0 (across street)

Utilities/features: Electric







Plaza: Mautene Court



Square Footage: **3,255**

Average daily traffic: **75,600**

Distance to CTA bus shelter (in miles):

0 (on the plaza)

Utilities/features: None







Plaza: Nelson Algren Memorial (Polish Triangle)



Square Footage: 5,500

Average daily traffic: **75,600**

Distance to CTA bus 0 (On the plaza) shelter (in miles): Blue Line Stop)

Utilities/features: Water, electric, fountain







Plaza: Firefighters Memorial



Square Footage: 7,938

Average daily traffic: 18,000

Distance to CTA bus shelter (in miles): 0.0 (on plaza)

Utilities/features: Water, Electric, Irrigation







Plaza: Midway Plaza



Square Footage: **5,660**

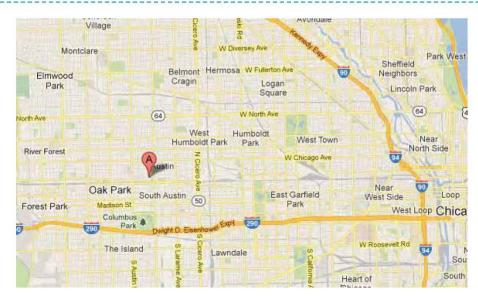
Average daily traffic: **31,900**

Distance to CTA bus shelter (in miles):

Utilities/features: Water, electric,

fountain







Plaza: Jackson-Homan-Fifth



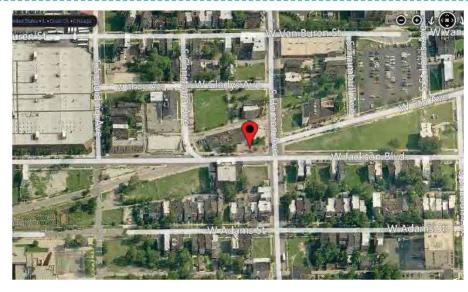
Square Footage: **560**

Average daily traffic: **6,900**

Distance to CTA bus shelter (in miles):

0 (On the plaza)

Utilities/features: None







Plaza: Joe DiMaggio Park

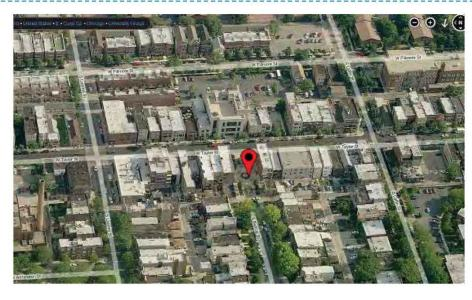


Square Footage: **7,500**

Average daily traffic: **42,500**

Distance to CTA bus shelter (in miles):

Utilities/features: Water, electric, fountain, irrigation







Plaza: Vernon Park



Square Footage: **5,500**

Average daily traffic: **29,400**

Distance to CTA bus shelter (in miles):

Not available


Utilities/features: Water, electric, fountain







Plaza: Morgan Park

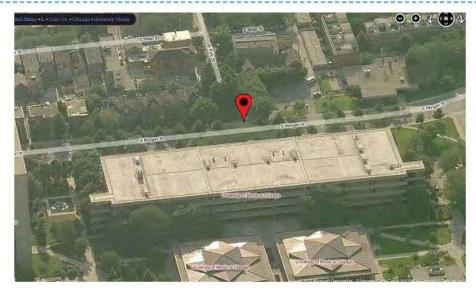


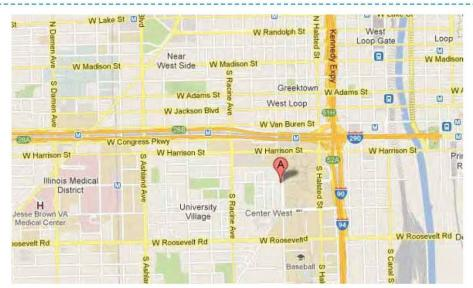
Square Footage: **10,620**

Average daily traffic: **14,400**

Distance to CTA bus shelter (in miles):

Utilities/features: None







Plaza: Perez Plaza



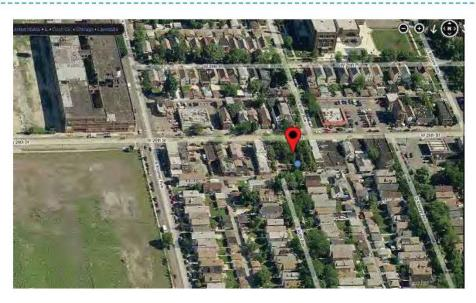
Square Footage: **13,250**

Average daily traffic: **26,900**

Distance to CTA bus shelter (in miles):

0 (on the plaza)

Utilities/features: Water, electric, fountain







Plaza: Leavitt-18th Place



Square Footage: **6,500**

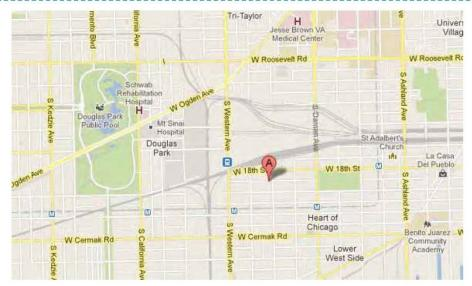
Average daily traffic: **6,700**

Distance to CTA bus shelter (in miles):

0 (On the plaza)

Utilities/features: None







Plaza: Blue Island - Loomis - 18th



Square Footage: 7,064

Average daily traffic: 5,200

Distance to CTA bus shelter (in miles):

0.4

Utilities/features: Water, Electric, Irrigation







Plaza: Jackson Plaza



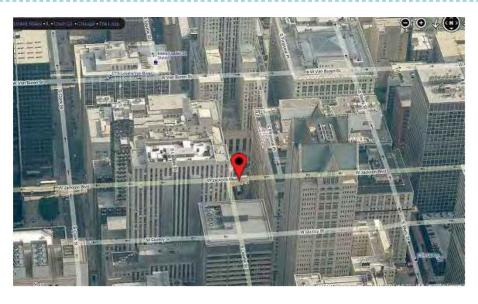
Square Footage: 7,405

Average daily traffic: 4,700

Distance to CTA bus shelter (in miles):

.4

Utilities/features: None







Plaza: Archer-Cullerton-Dearborn

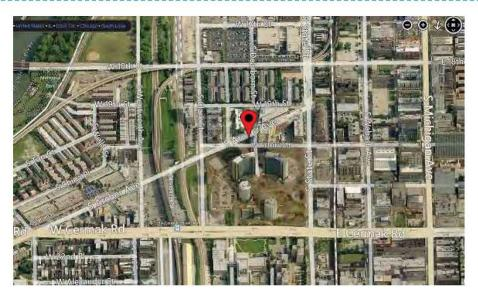


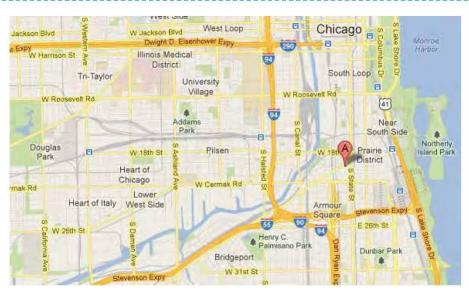
Square Footage: **1,300**

Average daily traffic: **8,500**

Distance to CTA bus shelter (in miles): **0.3**


Utilities/features: None







Plaza: Wentworth Plaza



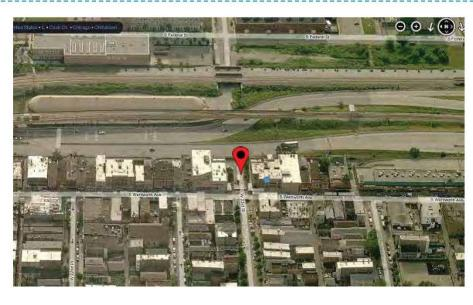
Square Footage: **2,835**

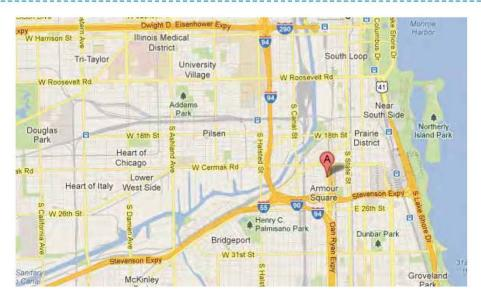
Average daily traffic: **16,700**

Distance to CTA bus shelter (in miles):

0 (on the plaza)


Utilities/features: None







Plaza: 62nd - Ingleside



Square Footage: 41,382

Average daily traffic: Not Available

Distance to CTA bus shelter (in miles): 0.1

Utilities/features: None







Plaza: 61st Pl - Dorchester



Square Footage: 8,712

Average daily traffic: Not Available

Distance to CTA bus shelter (in miles): 0.2

Utilities/features: None







Plaza: Ice Water (Drake) Fountain



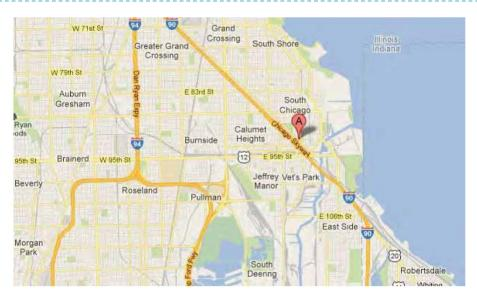
Square Footage: 3,050

Average daily traffic: 11,200

Distance to CTA bus shelter (in miles): **0.1**

Utilities/features: None







Plaza: Lowe-39th

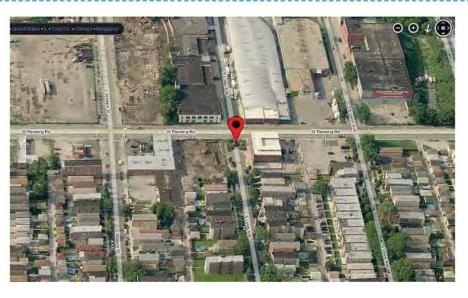


Square Footage: **2,615**

Average daily traffic: **15,000**

Distance to CTA bus shelter (in miles):

Utilities/features: None







Plaza: Halsted - 34th



Square Footage: 6,098

Average daily traffic: 17,600

Distance to CTA bus shelter (in miles):

0.0 (on plaza)

Utilities/features: Water, Electric, Fountain







Plaza: Stockyard Stonegates



Square Footage: 27,007

Average daily traffic: 1,350

Distance to CTA bus shelter (in miles): 0.1


Utilities/features: None







Plaza: Englewood Plaza



Square Footage: 11,000

Average daily traffic: 16,000

Distance to CTA bus 0.1 shelter (in miles):

Utilities/features: **Electric, irrigation**



