

#### News & Updates

Vaccination is the best way to protect against influenza infection and all Chicagoans six months and older are encouraged to get vaccinated. Chicagoans

should ask their healthcare provider or pharmacist about vaccine availability. For those without a healthcare provider or whose healthcare providers do not have the influenza vaccine, a schedule of City of Chicago influenza vaccination clinics<sup>1</sup> is available on the city website and by calling 311. To locate the closest City of Chicago clinic or retail pharmacy, go to www.chicagoflushots.org.

#### What is the risk?

Currently, the risk of influenza infection has increased.

# Are severe cases of influenza occurring?

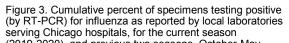
For the week of December 1-7, 2019, one influenzaassociated ICU hospitalization was reported.

Since September 29, 2019, eight influenzaassociated ICU hospitalizations have been reported; all were positive for influenza A (2 H3N2, 2 H1N1pdm09, 4 unknown subtype [subtyping not performed or not all subtypes tested]) (**Figure 1**).

## Which influenza strains are circulating?

Data on influenza virus test results are reported by Chicago laboratories performing influenza RT-PCR. For the week of December 1-7, 2019, 36 of the 1,001 (3.6%) specimens tested for influenza were positive; 12 typed as influenza A (0 H3N2, 3 H1N1pdm09, and 9 unknown subtype [subtyping not performed or not all subtypes tested]) and 24 typed as influenza B (**Figure 2**).

Since September 29, 2019, 122 of 8,383 (1.5%) specimens tested for influenza have been positive; 57 typed as influenza A (16 H3N2, 9 H1N1pdm09, and 32 unknown subtype [subtyping not performed or not all subtypes tested]) and 65 typed as influenza B. The cumulative percent of specimens testing positive for influenza is higher than last season during the same time period (**Figure 3**)



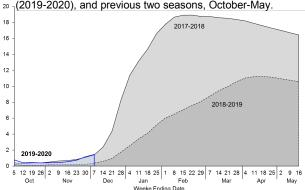


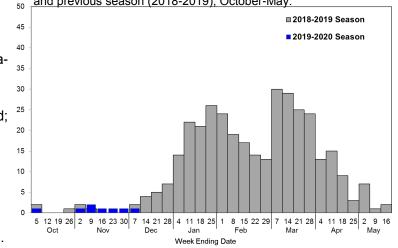
Figure 1. Number of influenza-associated ICU hospitalizations reported for Chicago residents, for the current season (2019-2020) and previous season (2018-2019), October-May.

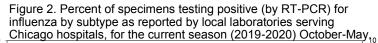
No Activity

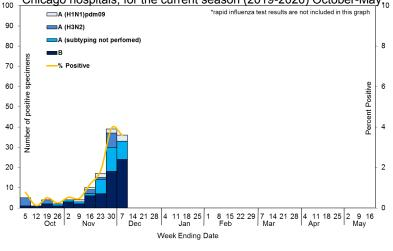
Local

Illinois Influenza Geographic Spread

Regional











All data are preliminary and may change as more reports are received.

## How much influenza-like illness is occurring?

Several outpatient clinics throughout Chicago participate in CDC's Influenza-like Illness Surveillance Network (ILINet) by reporting on a weekly basis the total number of outpatient clinic visits, and of those visits, the number with influenza-like illness (ILI). For the week of December 1-7, 2019, 168 of the 5,877 (2.9%) reported outpatient clinic visits were due to influenzalike illness, which is similar to Illinois at 2.6% (**Figure 4**).

In addition to ILINet, ESSENCE is an electronic syndromic surveillance system that utilizes the chief complaints of patients visiting emergency departments to monitor for influenza-like illness. Currently, ESSENCE captures nearly every emergency department visit in the city on a daily basis. For the week of December 1-7, 2019, 702 of the 24,339 (2.9%) total emergency department visits were due to influenza-like illness (**Figure 5**).

**Figure 6** represents the percentage of emergency department visits due to influenza-like illness aggregated by patient zip code. For the week of December 1-7, 2019, 32 of 59 (54%) zip codes had moderate to high ILI activity levels; this is the first week this season where over half of zip codes had moderate to high ILI activity levels.

#### Where can I get more information?

The Centers for Disease Control and Prevention's FluView<sup>2</sup> report provides national updates and trends related to the intensity of influenza activity across the United States, as well as detailed information on antiviral resistance, severity of illness, and other topics. Updates specific to Illinois<sup>3</sup> and Suburban Cook County<sup>4</sup> are also available online. Current and archived issues of the *Chicago Flu Update* can be found on the CDPH website section Current Flu Situation in Chicago<sup>5</sup>.

## **Reporting Information**

Illinois Department of Public Health recently issued Influenza Testing and Reporting Guidance<sup>6</sup>. The Chicago Department of Public Health has previously issued guidance on reporting influenza-associated ICU hospitalizations<sup>7</sup>. Healthcare facilities can report cases to the Chicago Department of Public Health via the Illinois National Electronic Disease Surveillance System (INEDSS)<sup>8</sup>. For more information contact: SyndromicSurveillance@cityofchicago.org Figure 4. Percent of medically-attended **outpatient** visits attributed to influenza-like illness as reported by **ILINet** facilities, Chicago, by week for the current season (2019-2020) and previous season, October-May.

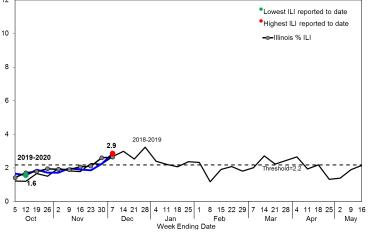


Figure 5. Percent of **emergency department** visits attributed to influenza-like illness for Chicago zip codes based on chief complaint data submitted to **ESSENCE**, Chicago, by week, for the current <sup>12</sup> season (2019-2020) and previous two seasons, October-May.

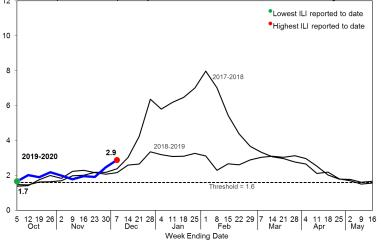
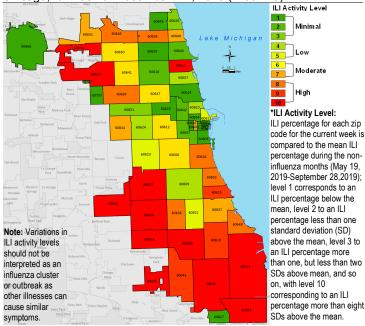


Figure 6. Influenza-like Illness (ILI) activity level by patient zip code determined by chief complaint data submitted to **ESSENCE**, Chicago, for week of December 1-7, 2019 (Week 49).



All data are preliminary and may change as more reports are received.

<sup>2</sup> http://www.cdc.gov/flu/weekly/index.htm;<sup>3</sup> http://dph.illinois.gov/topics-services/diseases-and-conditions/influenza/influenza/surveillance;<sup>4</sup> https://ccdphcd.shinyapps.io/influenza/

<sup>5</sup> https://www.cityofchicago.org/city/en/depts/cdph/supp\_info/health-protection/current\_flu\_situationinchicago2011.html;

7 https://www.chicagohan.org/documents/14171/39923/Reporting+Influenza-Associated+ICU+Hospitalizations/bc2f49b2-cf74-487c-9441-0b0a930e4b41:8 httpsdph.partner.illinois.gov/

 $<sup>{}^{6}</sup> www.dph.illinois.gov/sites/default/files/publications/20190916 idphohp-annual-flu-testing.pdf;$