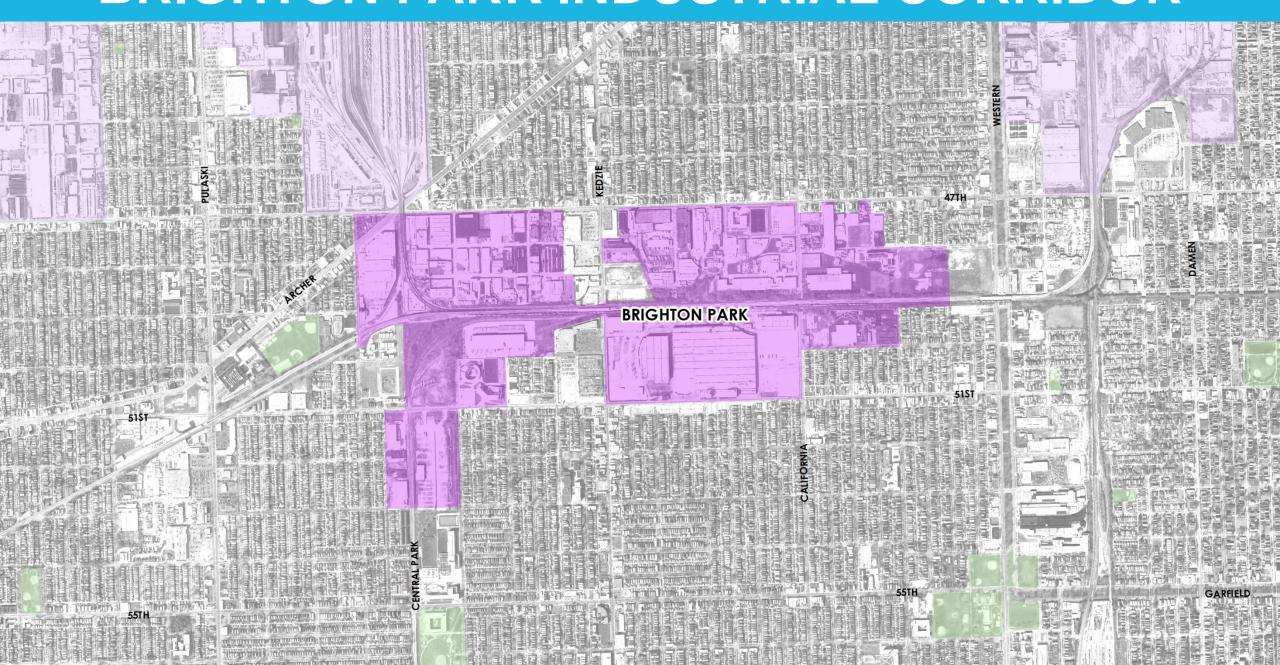
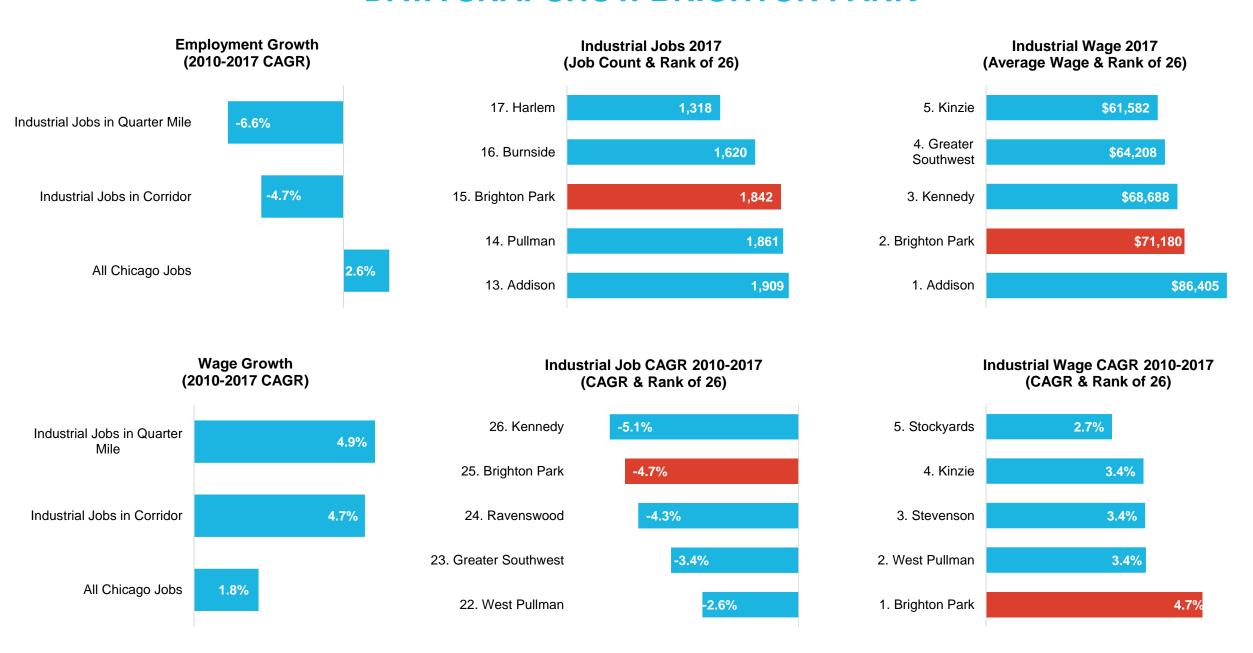
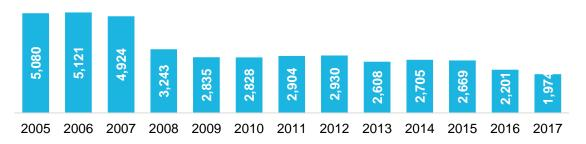
BRIGHTON PARK INDUSTRIAL CORRIDOR



DATA SNAPSHOT: BRIGHTON PARK



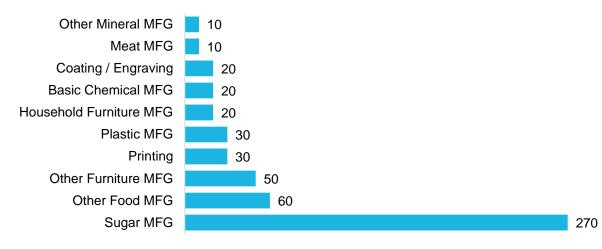
Corridor Employment Totals by Year



Corridor Average Wage by Year



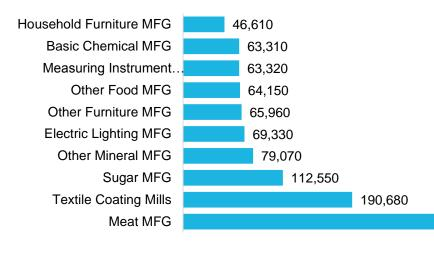
Employment by Manufacturing Industry: Top 10



Most Common Manufacturing Occupations in Corridor										
Occupation	Jobs	Median Wage	Education							
Laborers and Freight, Stock, and Material Movers, Hand	170	\$29,090	No formal educational credential							
Heavy and Tractor-Trailer Truck Drivers	80	\$48,890	Postsecondary nondegree award							
Packers and Packagers, Hand	60	\$27,600	No formal educational credential							
Food Batchmakers	60	\$30,930	High school diploma or equivalent							
Assemblers and Fabricators, All Other, Including Team Assemblers	50	\$29,130	High school diploma or equivalent							
Light Truck or Delivery Services Drivers	50	\$38,610	High school diploma or equivalent							
Packaging and Filling Machine Operators and Tenders	40	\$32,400	High school diploma or equivalent							
Production Workers, All Other	30	\$31,660	High school diploma or equivalent							
Industrial Truck and Tractor Operators	30	\$36,750	No formal educational credential							
First-Line Supervisors of Production and Operating Workers	20	\$60,320	High school diploma or equivalent							

Employment Wage by Manufacturing Industry: Top 10

424,350



Employment by Sector: 2005 – 2017															
Sector	2005	2006	2007	2008	2009	2010	2011	2012	2013	2014	2015	2016	2017	Change	%Change
Goods Producing	1,238	1,267	1,268	1,241	1,003	747	728	721	703	704	662	568	573	-665	-53.7%
Industrial Related Services	3,717	3,725	3,522	1,861	1,722	1,894	1,987	1,994	1,681	1,844	1,865	1,554	1,315	-2,402	-64.6%
Office Related Services	30	19	13	9	9	77	74	82	85	72	68	3	3	-27	-90.0%
Education and Health Care Services	0	0	0	0	0	0	0	0	0	0	0	0	0	0	-
Retail, Hospitality and Entertainment Services	94	110	120	133	101	110	115	133	139	85	75	75	83	-11	-11.7%
Total Employment	5,080	5,121	4,924	3,243	2,835	2,828	2,904	2,930	2,608	2,705	2,669	2,201	1,974	-3,106	-61.1%

Employment by Sector

