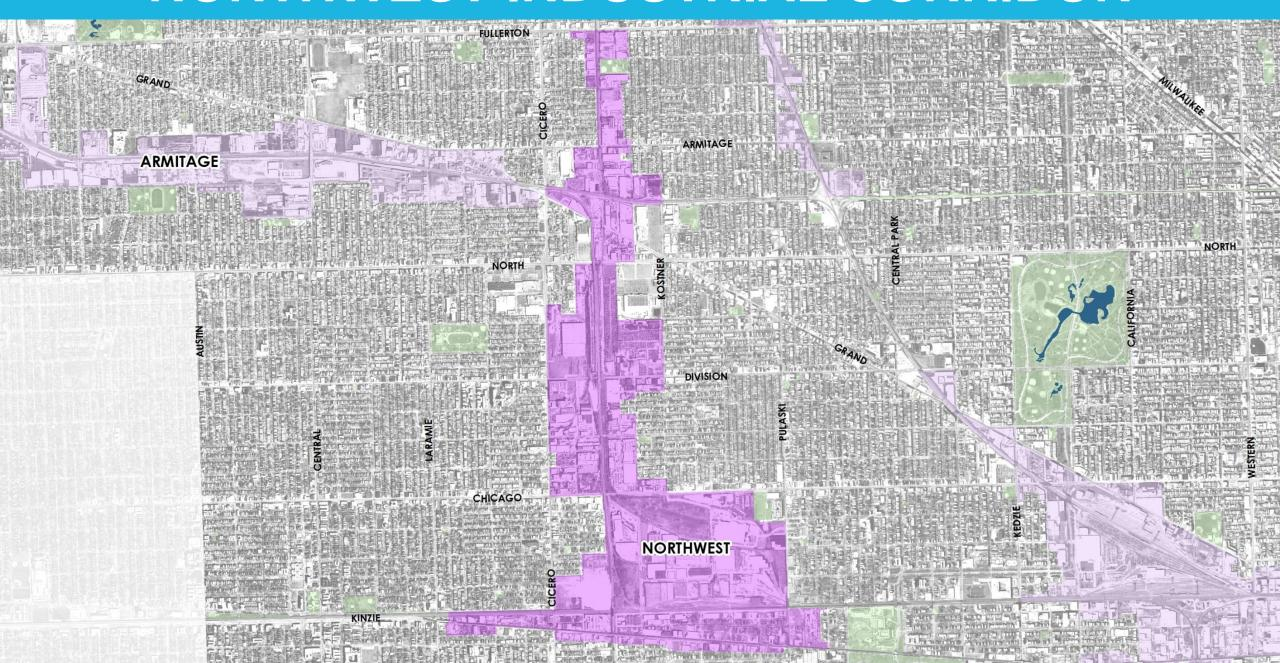
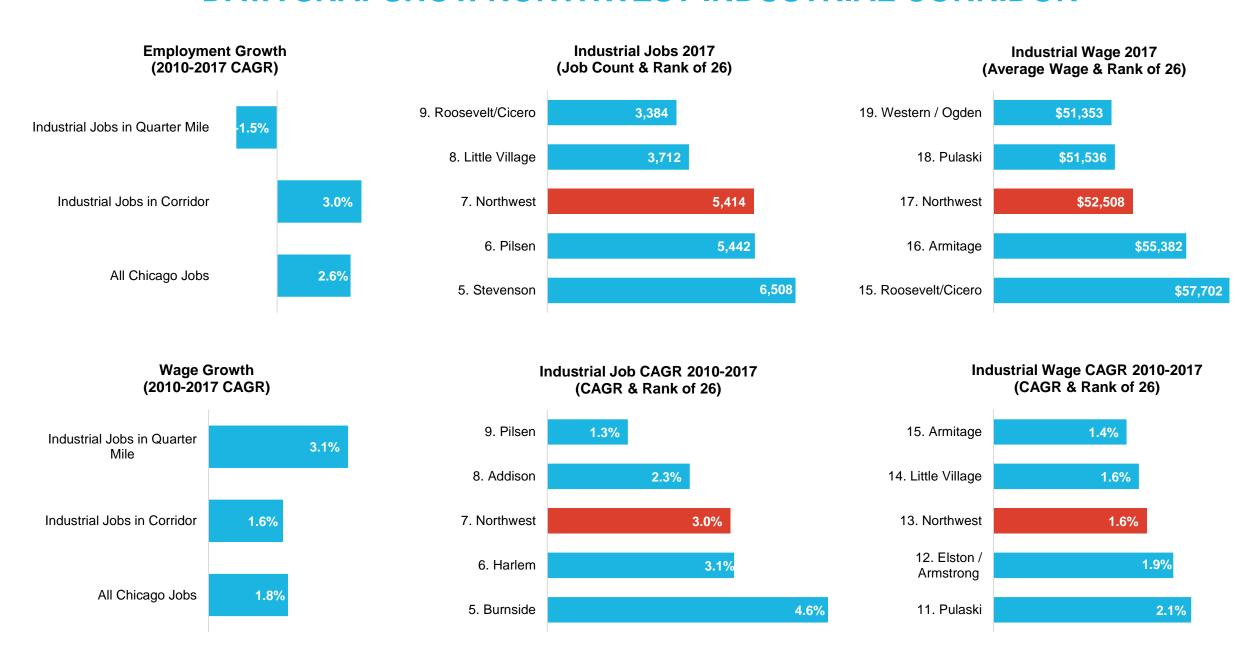
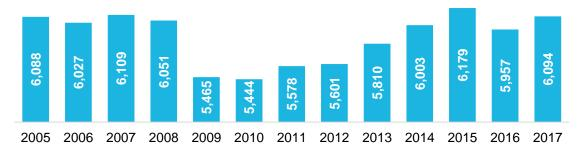
NORTHWEST INDUSTRIAL CORRIDOR



DATA SNAPSHOT: NORTHWEST INDUSTRIAL CORRIDOR



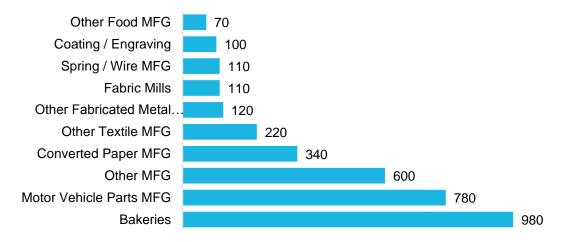
Corridor Employment Totals by Year



Corridor Average Wage by Year

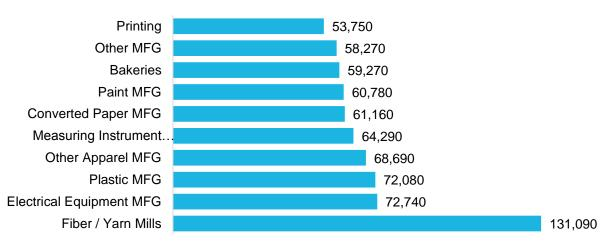


Employment by Manufacturing Industry: Top 10



Most Common Manufacturing Occupations in Corridor										
Occupation	Jobs	Median Wage	Education							
Assemblers and Fabricators, All Other, Including Team Assemblers	380	\$29,130	High school diploma or equivalent							
Laborers and Freight, Stock, and Material Movers, Hand	260	\$29,090	No formal educational credential							
Packers and Packagers, Hand	230	\$27,600	No formal educational credential							
Bakers	180	\$24,250	No formal educational credential							
Machinists	150	\$38,400	High school diploma or equivalent							
Production Workers, All Other	140	\$31,660	High school diploma or equivalent							
First-Line Supervisors of Production and Operating Workers	130	\$60,320	High school diploma or equivalent							
Inspectors, Testers, Sorters, Samplers, and Weighers	110	\$38,130	High school diploma or equivalent							
Food Batchmakers	110	\$30,930	High school diploma or equivalent							
Packaging and Filling Machine Operators and Tenders	110	\$32,400	High school diploma or equivalent							

Employment Wage by Manufacturing Industry: Top 10



Employment by Sector: 2005 – 2017															
Sector	2005	2006	2007	2008	2009	2010	2011	2012	2013	2014	2015	2016	2017	Change	%Change
Goods Producing	3,641	3,543	3,719	3,526	3,090	3,197	3,354	3,336	3,746	4,055	3,973	3,807	4,005	363	10.0%
Industrial Related Services	1,779	1,754	1,617	1,738	1,586	1,428	1,566	1,640	1,547	1,498	1,654	1,688	1,617	-162	-9.1%
Office Related Services	358	390	393	361	323	338	340	286	174	85	149	62	132	-226	-63.1%
Education and Health Care Services	0	0	0	0	0	0	0	0	0	0	0	0	0	0	-
Retail, Hospitality and Entertainment Services	309	339	380	426	466	481	318	339	343	365	402	400	340	30	9.8%
Total Employment	6,088	6,027	6,109	6,051	5,465	5,444	5,578	5,601	5,810	6,003	6,179	5,957	6,094	6	0.1%

Employment by Sector

