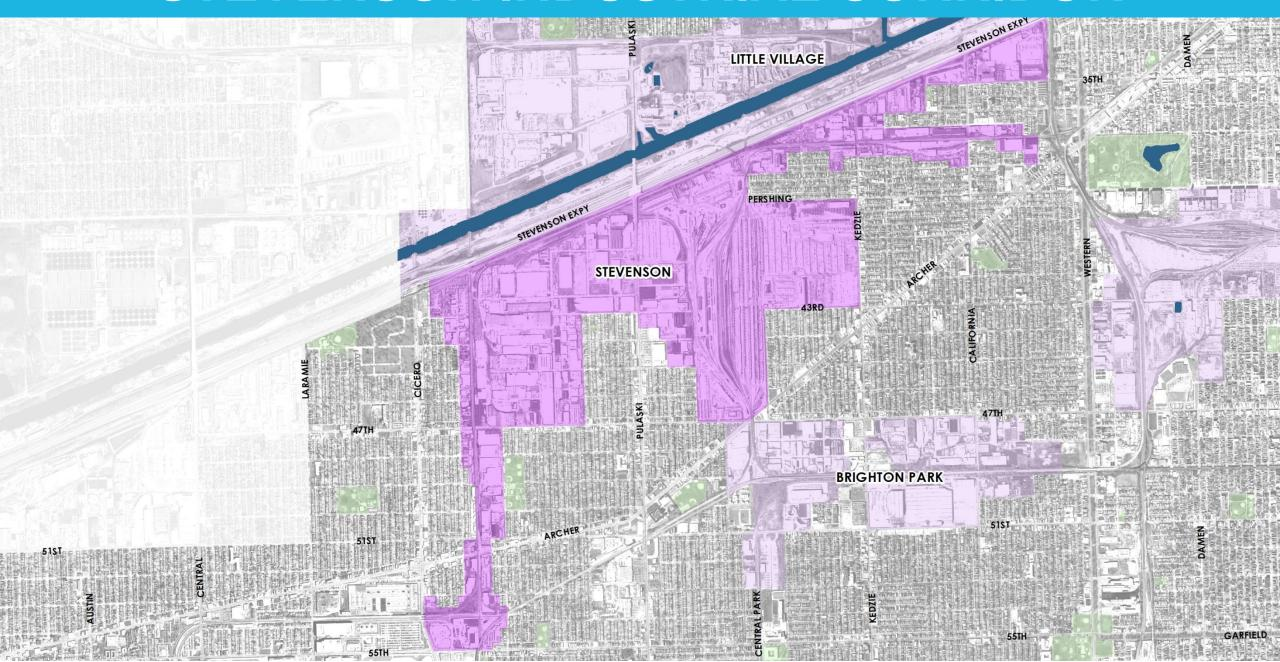
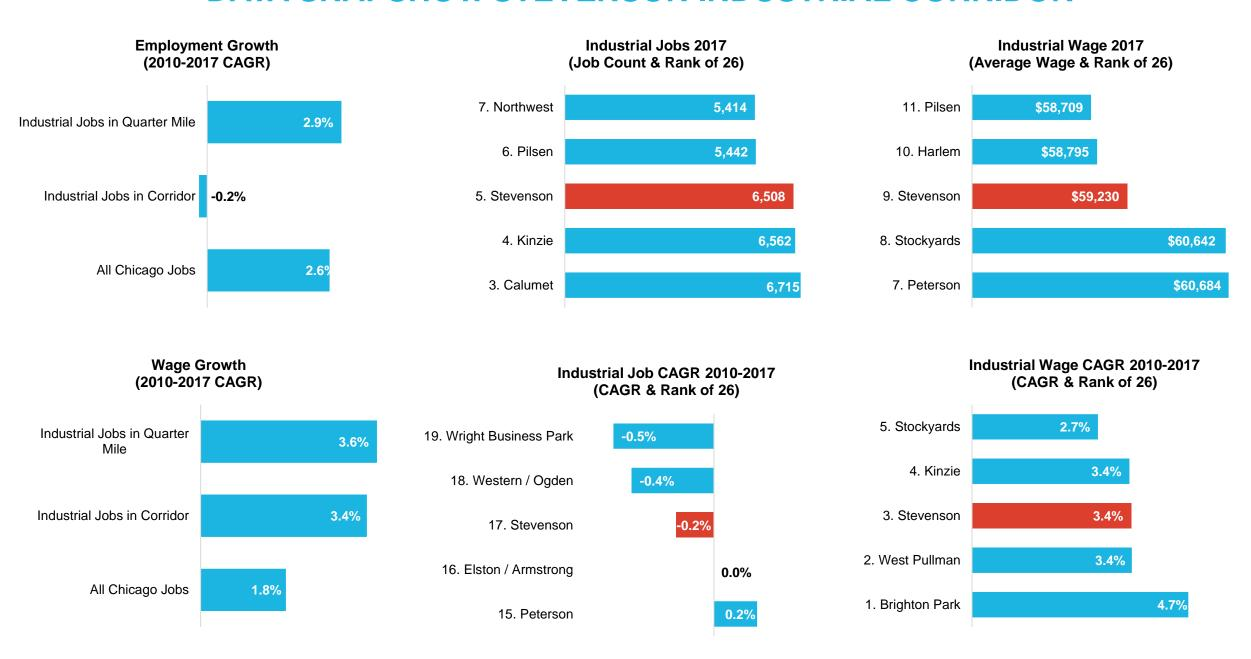
STEVENSON INDUSTRIAL CORRIDOR



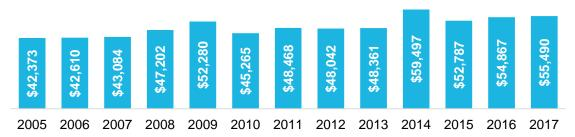
DATA SNAPSHOT: STEVENSON INDUSTRIAL CORRIDOR



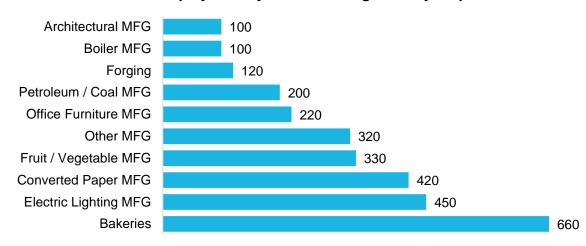
Corridor Employment Totals by Year



Corridor Average Wage by Year

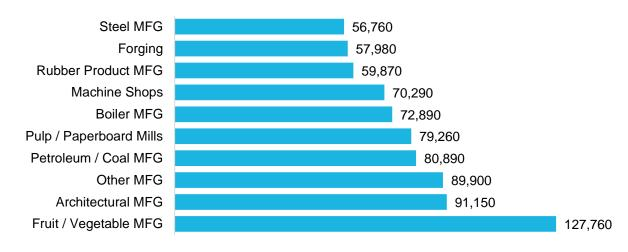


Employment by Manufacturing Industry: Top 10



Most Common Manufacturing Occupations in Corridor										
Occupation	Jobs	Median Wage	Education							
Heavy and Tractor-Trailer Truck Drivers	1,090	\$48,890	Postsecondary nondegree award							
Laborers and Freight, Stock, and Material Movers, Hand	450	\$29,090	No formal educational credential							
Assemblers and Fabricators, All Other, Including Team Assemblers	250	\$29,130	High school diploma or equivalent							
Packers and Packagers, Hand	230	\$27,600	No formal educational credential							
Light Truck or Delivery Services Drivers	160	\$38,610	High school diploma or equivalent							
Bakers	130	\$24,250	No formal educational credential							
Packaging and Filling Machine Operators and Tenders	120	\$32,400	High school diploma or equivalent							
First-Line Supervisors of Production and Operating Workers	120	\$60,320	High school diploma or equivalent							
Industrial Truck and Tractor Operators	120	\$36,750	No formal educational credential							
Food Batchmakers	110	\$30,930	High school diploma or equivalent							

Employment Wage by Manufacturing Industry: Top 10



Employment by Sector: 2005 – 2017															
Sector	2005	2006	2007	2008	2009	2010	2011	2012	2013	2014	2015	2016	2017	Change	%Change
Goods Producing	3,803	3,948	3,841	3,810	3,664	3,730	3,234	3,415	3,509	3,502	3,914	3,540	3,446	-357	-9.4%
Industrial Related Services	4,097	3,945	4,198	3,212	3,013	2,974	3,109	3,138	3,345	3,522	3,314	3,196	3,217	-880	-21.5%
Office Related Services	458	563	571	507	386	392	397	390	457	382	229	640	680	221	48.3%
Education and Health Care Services	6	3	0	0	0	0	0	0	9	9	10	12	152	147	2588.2%
Retail, Hospitality and Entertainment Services	639	455	518	487	485	538	564	557	544	660	765	887	1,087	448	70.1%
Total Employment	9,003	8,914	9,128	8,016	7,549	7,635	7,304	7,500	7,863	8,075	8,232	8,275	8,582	-421	-4.7%

Employment by Sector

