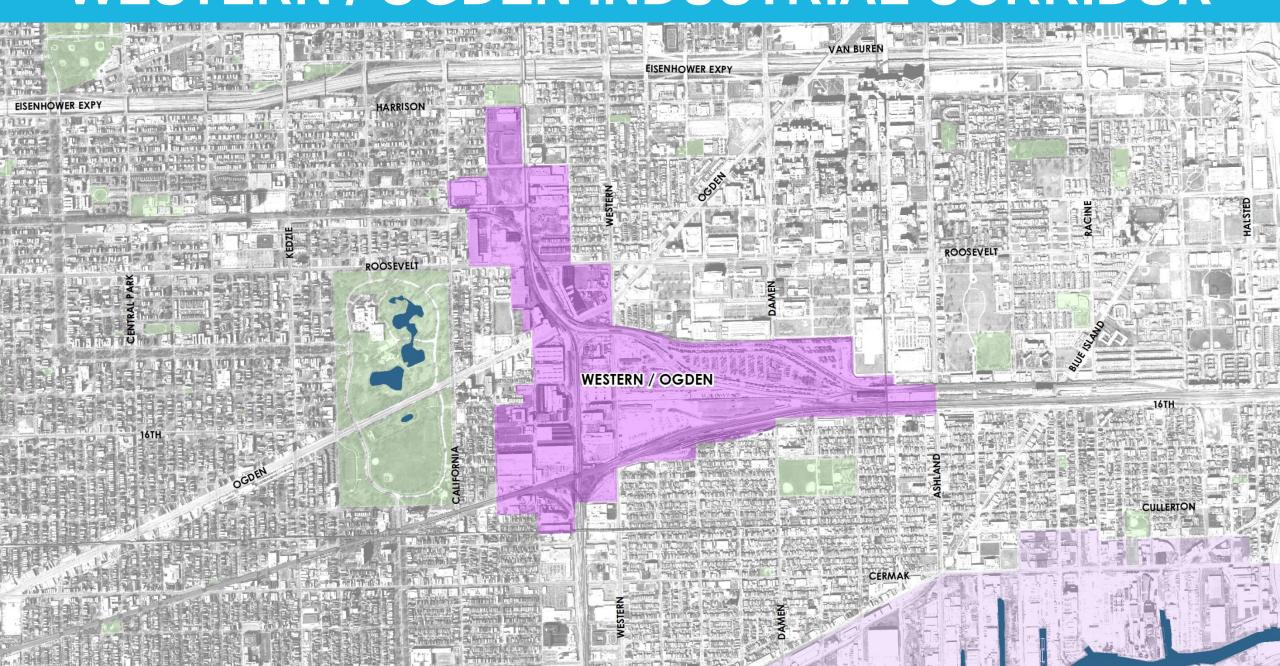
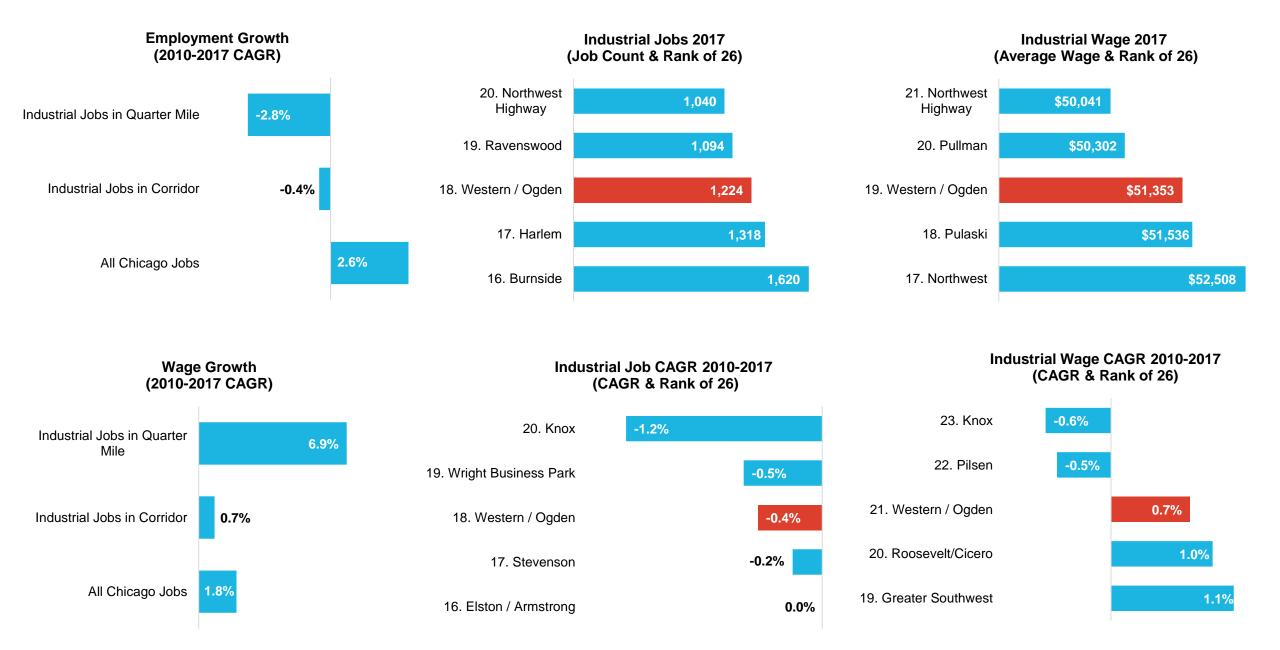
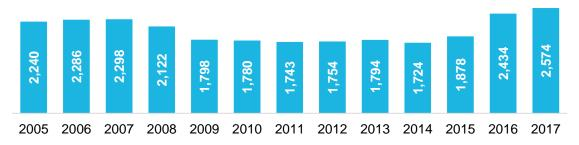
# WESTERN / OGDEN INDUSTRIAL CORRIDOR



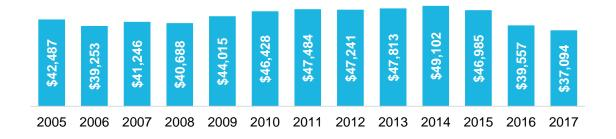
# DATA SNAPSHOT: WESTERN / OGDEN INDUSTRIAL CORRIDOR



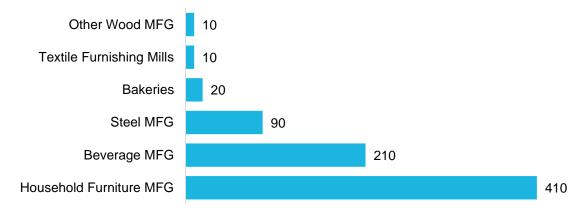
#### **Corridor Employment Totals by Year**



#### **Corridor Average Wage by Year**

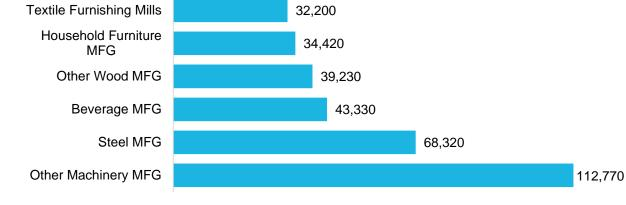


#### **Employment by Manufacturing Industry: Top 6**



Most Common Manufacturing Occupations in Corridor										
Occupation	Jobs	Median Wage	Education							
Laborers and Freight, Stock, and Material Movers, Hand	120	\$29,090	No formal educational credential							
Cabinetmakers and Bench Carpenters	80	\$38,580	High school diploma or equivalent							
Rail Car Repairers	80	\$38,350	High school diploma or equivalent							
Assemblers and Fabricators, All Other, Including Team Assemblers	50	\$29,130	High school diploma or equivalent							
Packaging and Filling Machine Operators and Tenders	30	\$32,400	High school diploma or equivalent							
First-Line Supervisors of Production and Operating Workers	30	\$60,320	High school diploma or equivalent							
Laundry and Dry-Cleaning Workers	30	\$24,110	No formal educational credential							
Maintenance and Repair Workers, General	30	\$44,810	High school diploma or equivalent							
Packers and Packagers, Hand	30	\$27,600	No formal educational credential							
Industrial Truck and Tractor Operators	30	\$36,750	No formal educational credential							

## **Employment Wage by Manufacturing Industry: Top 6**



Employment by Sector: 2005 – 2017															
Sector	2005	2006	2007	2008	2009	2010	2011	2012	2013	2014	2015	2016	2017	Change	%Change
Goods Producing	1,020	1,021	946	939	707	676	678	736	744	722	824	829	765	-254	-24.9%
Industrial Related Services	1,031	1,017	1,130	975	889	930	889	839	834	776	834	764	732	-299	-29.0%
Office Related Services	27	29	37	37	35	40	35	38	34	40	39	33	31	4	15.0%
Education and Health Care Services	12	15	12	10	5	3	7	8	3	6	6	7	6	-5	-45.7%
Retail, Hospitality and Entertainment Services	151	203	173	160	163	130	134	132	178	180	176	801	1,039	889	589.8%
Total Employment	2,240	2,286	2,298	2,122	1,798	1,780	1,743	1,754	1,794	1,724	1,878	2,434	2,574	334	14.9%

## **Employment by Sector**

