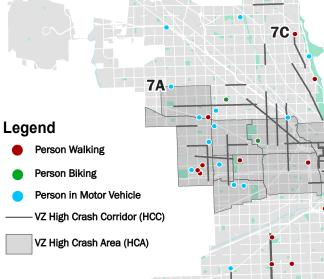
Traffic Fatalities in the City of Chicago July 2023 Update

July 2023 Update		People Walking	People Biking	People in Motor Vehicles*	All Modes
THIS MONTH	Jul 2023 (CPD Provisional)	1	0	4	5
		1			
THIS YEAR	Jan - Jul 2023 (CPD Provisional)	22	3	39	64
LAST YEAR	Jan - Jul 2022 (IDOT)	25	7	54	86
5-YEAR AVERAGE	Jan - Jul 2018 - 2022 (IDOT)	26.4	4	52.2	82.6
10-YEAR AVERAGE	Jan - Jul 2013 - 2022 (IDOT)	24.9	3.2	46.4	74.5

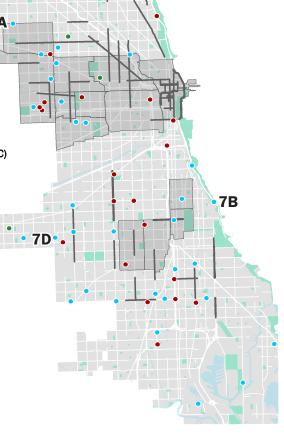
*does not include crashes on interstates, includes motorcycles and other vehicles

Fatal Traffic Crashes in July 2023 (PROVISIONAL):

Мар Кеу	Crash Date	Crash Time	Crash Location	Victim	# Fatal	Description
7A	7/1/2023	11:30 AM	6151 W BELMONT AVE	DRIVER, PASSENGER	2	DRIVER CRASHED INTO LIGHT POLE.
7B	7/9/2023	5:57 AM	4501 S DUSABLE LAKE SHORE DRIVE	PASSENGER	1	DRIVER TRAVELED WRONG WAY AND STRUCK ANOTHER VEHICLE. VICTIM IN STRIKING VEHICLE.
7C	7/25/2023	10:35 PM	5131 N BROADWAY	PEDESTRIAN	1	DRIVER STRUCK PEDESTRIAN CROSSING IN CROSSWALK.
7D	7/29/2023	12:06 PM	6100 S AUSTIN AVE	MOTORCYCLIST	1	DRIVER (MOTORCYCLIST) TRAVELED AT HIGH RATE OF SPEED, DISREGARDED STOP SIGNS. DRIVER STRUCK ANOTHER VEHICLE AT INTERSECTION.

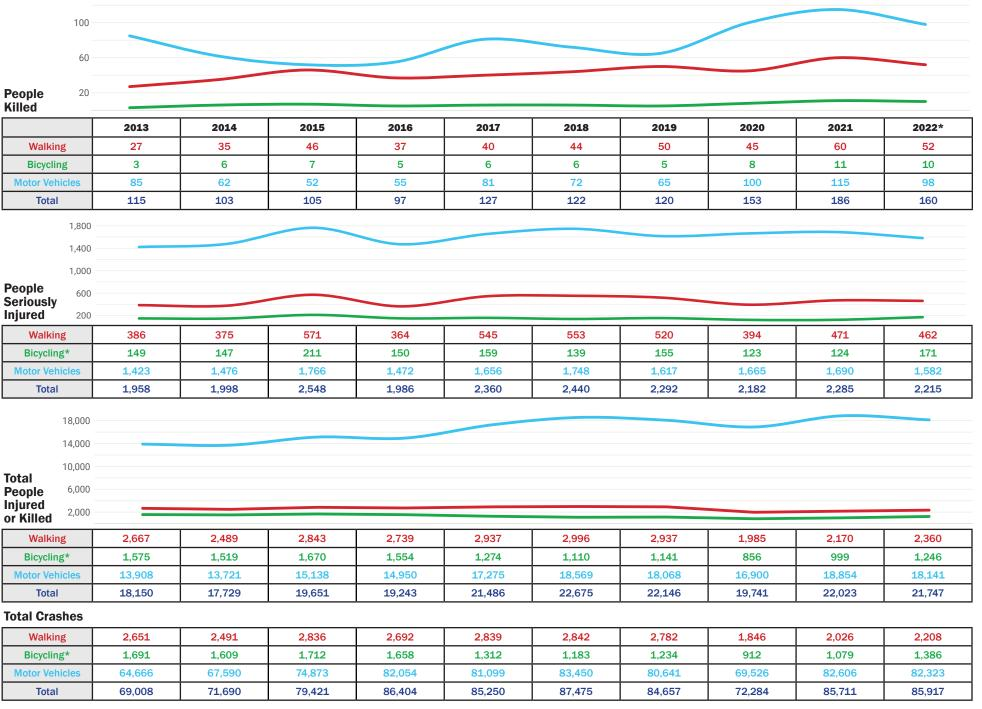


Fatal Traffic Crash Locations in 2023 through July





Crash Trends by Year and Mode



Data for 2013-2022 are from IDOT; Non-fatal crashes classified as NMV are assumed to be pedestrians *Bicycle dooring crash data integrated starting in 2022

