Traffic Fatalities in the City of Chicago

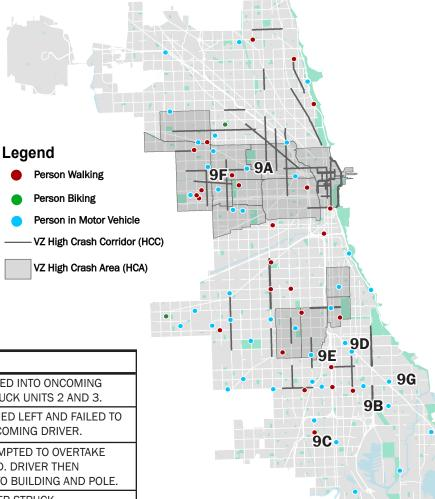
Septembe	People Walking	People Biking	People in Motor Vehicles*	All Modes			
THIS MONTH	Sep 2023 (CPD Provisional)	3	0	8	11		
THIS YEAR	Jan - Sep 2023 (CPD Provisional)	27	3	50	80		
LAST YEAR	Jan - Sep 2022 (IDOT)	33	9	70	112		
5-YEAR AVERAGE	Jan - Sep 2018 - 2022 (IDOT)	35.8	6.2	66.8	108.8		
10-YEAR AVERAGE	Jan - Sep 2013 - 2022 (IDOT)	32.6	5.2	60.2	98		

*does not include crashes on interstates, includes motorcycles and other vehicles

Fatal Traffic Crashes in September 2023 (PROVISIONAL) PAGE 1/2:

Мар Кеу	Crash Date	Crash Time	Crash Location	Victim	# Fatal	Description
9A	9/1/2023	4:15 PM	735 N KEDZIE AVE	DRIVER	1	DRIVER VEERED INTO ONCOMING TRAFFIC. STRUCK UNITS 2 AND 3.
9B	9/1/2023	1:39 PM	9500 S PAXTON AVE	DRIVER	1	DRIVER TURNED LEFT AND FAILED TO YIELD TO ONCOMING DRIVER.
90	9/2/2023	11:59 PM	10834 S MICHIGAN AVE	DRIVER	1	DRIVER ATTEMPTED TO OVERTAKE TRUCK AHEAD. DRIVER THEN CRASHED INTO BUILDING AND POLE.
9D	9/2/202	8:34 PM	6900 S SOUTH CHICAGO AVE	MOTORCYCLIST	1	DRUNK DRIVER STRUCK MOTORCYCLIST FROM BEHIND.
9E	9/5/2023	12:11 AM	7358 S HALSTED ST	MOTORCYCLIST	1	DRIVER STRUCK MOTORCYCLIST AND FLED SCENE.
9F	9/9/2023	8:18 PM	520 S HAMLIN BLVD	PEDESTRIAN	1	DRIVER STRUCK PEDESTRIAN AND FLED SCENE.
9G	9/11/2023	6:26 AM	8560 S YATES BLVD	DRIVER	1	DRIVER LOST CONTROL OF VEHICLE AND FLIPPED OVER.

Fatal Traffic Crash Locations in 2023 through September





Traffic Fatalities in the City of Chicago

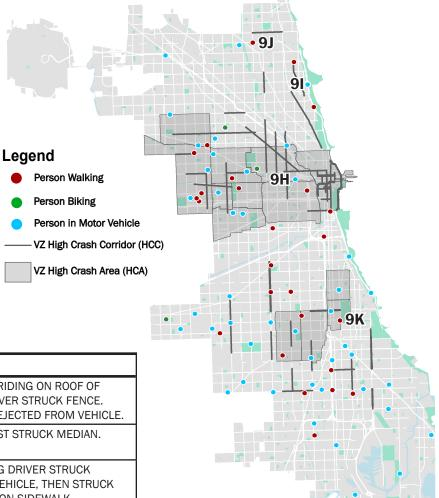
Septembe	People Walking	People Biking	People in Motor Vehicles*	All Modes			
THIS MONTH	Sep 2023 (CPD Provisional)	3	0	8	11		
THIS YEAR	Jan - Sep 2023 (CPD Provisional)	27	3	50	80		
LAST YEAR	Jan - Sep 2022 (IDOT)	33	9	70	112		
5-YEAR AVERAGE	Jan - Sep 2018 - 2022 (IDOT)	35.8	6.2	66.8	108.8		
10-YEAR AVERAGE	Jan - Sep 2013 - 2022 (IDOT)	32.6	5.2	60.2	98		

*does not include crashes on interstates, includes motorcycles and other vehicles

Fatal Traffic Crashes in September 2023 (PROVISIONAL) PAGE 2/2:

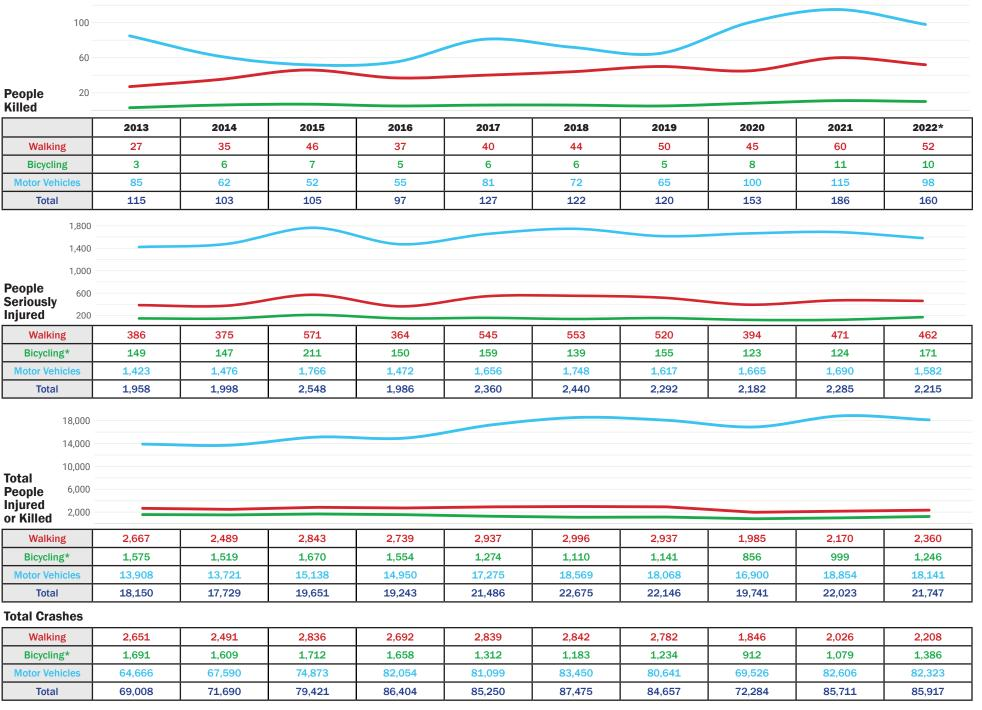
Мар Кеу	Crash Date	Crash Time	Crash Location	Victim	# Fatal	Description
9Н	9/17/2023	2:05 AM	1313 W KINZIE ST	PASSENGER	1	PASSENGER RIDING ON ROOF OF VEHICLE. DRIVER STRUCK FENCE. PASSENGER EJECTED FROM VEHICLE.
91	9/17/2023	11:34 PM	3699 N DUSABLE LAKE SHORE DRIVE	MOTORCYCLIST	1	MOTORCYCLIST STRUCK MEDIAN.
91	9/18/2023	7:26 AM	2751 W PETERSON AVE	PEDESTRIAN	1	LEFT-TURNING DRIVER STRUCK ONCOMING VEHICLE, THEN STRUCK PEDESTRIAN ON SIDEWALK.
9К	9/21/2023	10:47 PM	5930 S DR MARTIN LUTHER KING DR	PEDESTRIAN	1	DRIVER STRUCK PEDESTRIAN AND FLED SCENE.

Fatal Traffic Crash Locations in 2023 through September





Crash Trends by Year and Mode



Data for 2013-2022 are from IDOT; Non-fatal crashes classified as NMV are assumed to be pedestrians *Bicycle dooring crash data integrated starting in 2022

