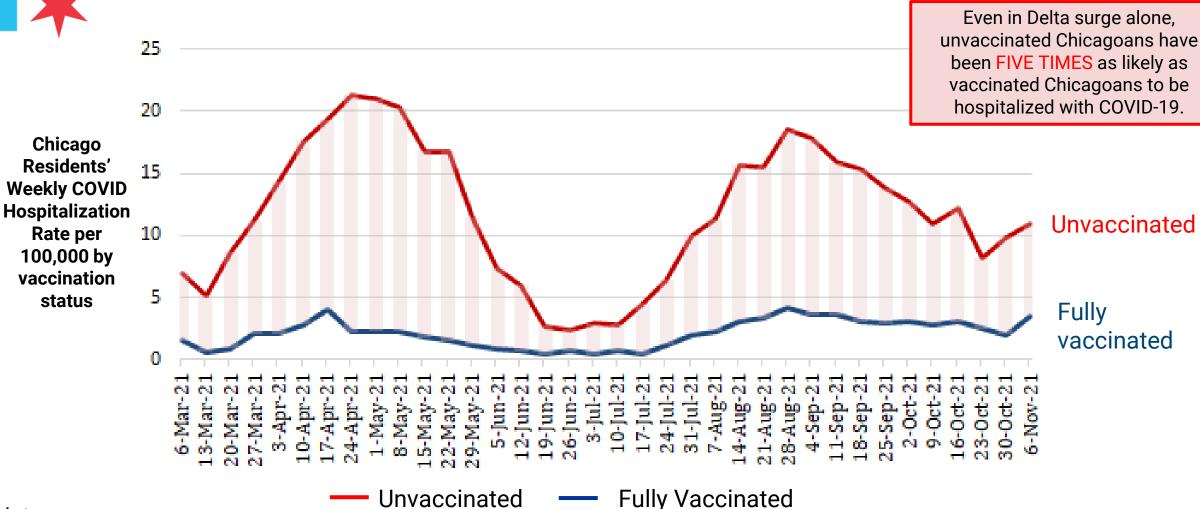
COVID CASE rates remain higher among Unvaccinated compared to Fully Vaccinated Chicagoans. Even in Delta surge alone, unvaccinated Chicagoans have 300 been MORE THAN TWICE as likely as vaccinated Chicagoans to be diagnosed with COVID-19. 250 200 Chicago Unvaccinated Residents' 150 **Weekly COVID Case Rate per** 100,000 by 100 vaccination **Fully** status 50 vaccinated Unvaccinated **Fully Vaccinated** 

## Notes:

Includes cases among Chicago residents reported into the Illinois Electronic Disease Surveillance System (I-NEDSS) with date of specimen collection 2/28/2021-11/6/2021, pulled 11/10/2021. Vaccination status obtained from the Illinois Comprehensive Automated Immunization Registry (I-CARE) registry. Fully vaccinated defined as completion of vaccine series at least 14 days prior to a positive test (with no other positive tests in the previous 45 days). Rate for vaccinated calculated as total cases divided by cumulative vaccinated at the end of each week, multiplied by 100,000. Rate for unvaccinated calculated as total cases divided by total population minus cumulative vaccinated at the end of each week, multiplied by 100,000.

COVID HOSPITALIZATION rates remain higher among Unvaccinated compared to Fully Vaccinated Chicagoans.



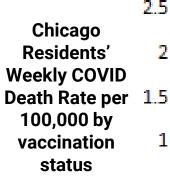
## Notes:

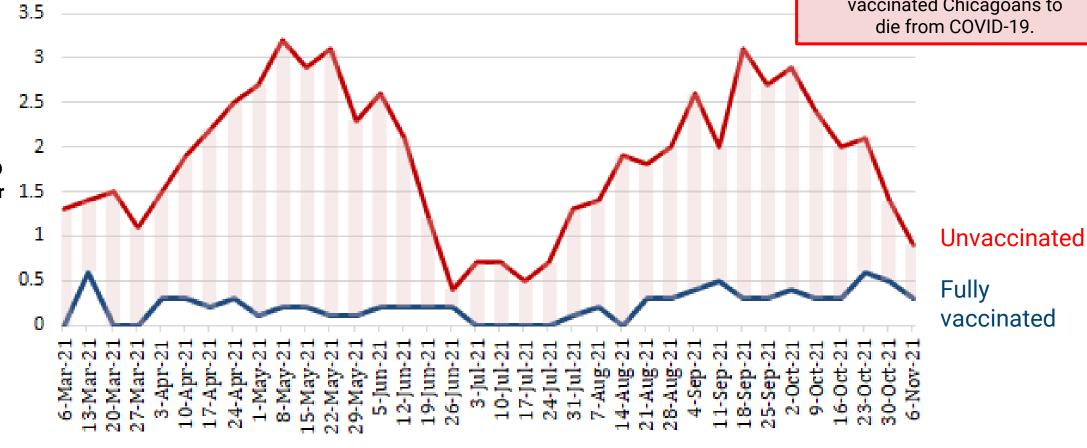
Includes cases among Chicago residents reported into the Illinois Electronic Disease Surveillance System (I-NEDSS) with date of hospital admission 2/28/2021-11/6/2021, pulled 11/10/2021. Vaccination status obtained from the Illinois Comprehensive Automated Immunization Registry (I-CARE) registry. Fully vaccinated defined as completion of vaccine series at least 14 days prior to a positive test (with no other positive tests in the previous 45 days). Rate for vaccinated calculated as total hospitalized cases divided by cumulative vaccinated at the end of each week, multiplied by 100,000. Rate for unvaccinated calculated as total hospitalized cases divided by total population minus cumulative vaccinated at the end of each week, multiplied by 100,000.

COVID DEATH rates remain higher among Unvaccinated compared to Fully Vaccinated Chicagoans.



Even in Delta surge alone, unvaccinated Chicagoans have been SEVEN TIMES as likely as vaccinated Chicagoans to





Notes:

— Unvaccinated — Fully Vaccinated

Includes cases among Chicago residents reported into the Illinois Electronic Disease Surveillance System (I-NEDSS) with date of death 2/28/2021-11/6/2021, pulled 11/10/2021.

Vaccination status obtained from the Illinois Comprehensive Automated Immunization Registry (I-CARE) registry. Fully vaccinated defined as completion of vaccine series at least 14 days prior to a positive test (with no other positive tests in the previous 45 days). Rate for vaccinated calculated as total case deaths divided by cumulative vaccinated at the end of each week, multiplied by 100,000.

Rate for unvaccinated calculated as total case deaths divided by total population minus cumulative vaccinated at the end of each week, multiplied by 100,000.