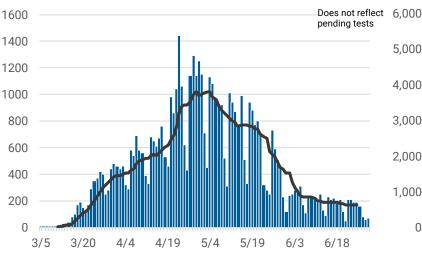


CHICAGO COVID-19 UPDATE

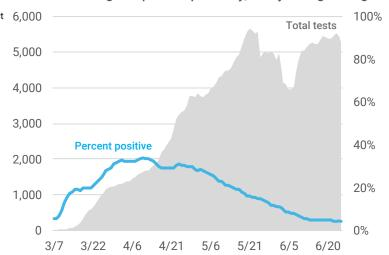
There are 52,340 cases of COVID-19 and 2,603 deaths among Chicago residents as of June 30, 2020. There are an average of 168 new cases and 10 deaths every day. An estimated 47,485 residents have recovered.1

Confirmed daily COVID-19 cases and 7-day rolling average



Daily COVID-19 cases reported for Chicago residents with known specimen collection date. Results for several previous days are updated each day. Two cases with specimen collection dates prior to March 1, 2020 are not included in the graph.

COVID-19 testing and percent positivity, 7-day rolling average



Number of tests performed and percentage of tests that were positive averaged over 7 days. Includes molecular tests performed at state and private laboratories with known specimen collection date. Percent positivity is based on individuals tested. Tests performed between Jan 21 and Feb 29, 2020 are not included in graph. CDPH may not receive all non-positive results.

As of June 30, 2020, there have been 377,309 tests performed. The 7-day average is 5,276 tests per day, with a percent positivity of 4.6%.

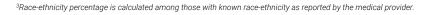
COVID-19 Case characteristics for Chicago residents				
CHARACTERISTIC	NUMBER	% TOTAL CASES ²	RATE PER 100,000	
Chicago	52,340	100%	1,934.2	
Age				
0-17	2,515	4.8%	458.1	
18-29	9,724	18.5%	1,758.6	
30-39	9,269	17.7%	2,031.2	
40-49	9,458	18.1%	2,811.1	
50-59	8,880	17.0%	2,837.4	
60-69	6,323	12.1%	2,404.3	
70+	6,158	11.8%	2,616.9	
Under investigation	13	0.0%	-	
Gender				
Female	25,975	49.6%	1,873.9	
Male	25,393	48.5%	1,923.9	
Under investigation	972	1.9%	-	
Race-ethnicity ³				
Latinx	19,671	47.7%	2,532.8	
Black, non-Latinx	12,199	29.6%	1,555.5	
White, non-Latinx	5,988	14.5%	665.3	
Asian, non-Latinx	1,140	2.8%	633.9	
Other, non-Latinx	2,209	5.4%	1,849.0	
Under investigation	11,133	21.3%	-	

COVID-19 Morbidity and mortality by geography				
GEOGRAPHY	CASES ²	DEATHS		
Chicago	52,340	2,603		
Suburban Cook County (IDPH)	38,182	1,967		
Illinois (<u>IDPH</u>)	143,185	6,923		
U.S. (CDC)	2,581,229	126,739		
World (WHO)	10,185,374	503,862		

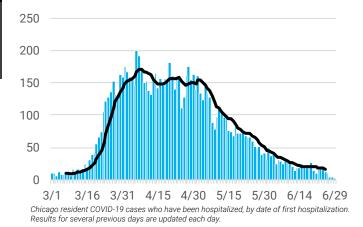


Recovered is an estimate based on 14 days post diagnosis for people not hospitalized or 30 days post hospitalization for people hospitalized among those who have not died. 2Does not include persons with pending COVID-19 tests or persons with COVID-19 related illness who have not been tested. 3Race-ethnicity percentage is calculated among those with known race-ethnicity as reported by the medical provider.

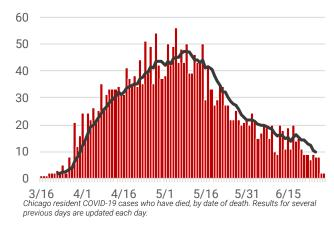
COVID-19 Death characteristics for Chicago residents % **RATE DEATHS PER** TOTAL WITHIN 100.000 **DEATHS DEATHS CHARACTERISTIC GROUP** POP 96.2 Chicago 2,603 100% 5.0% Age 0-17 2 0.1% 0.1% 0.4 18-29 18 0.7% 0.2% 3.3 30-39 65 2.5% 0.7% 14.2 40-49 138 5.3% 1.5% 41.0 50-59 288 3.2% 92.0 11.1% 60-69 568 21.8% 9.0% 216.0 70+ 58.5% 24.7% 647.6 1.524 Gender Female 76.5 1,061 40.8% 4.1% Male 1,542 59.2% 6.1% 116.8 0 Under investigation 0.0% 0.1% Race-ethnicity³ Latinx 827 31.9% 4.2% 106.5 1.129 43.5% 9.3% 144.0 Black, non-Latinx 495 White, non-Latinx 19.1% 8.3% 55.0 120 4.6% 10.5% 66.7 Asian, non-Latinx 22 0.9% 1.0% 18.4 Other, non-Latinx 10 0.4% 0.1% Under investigation





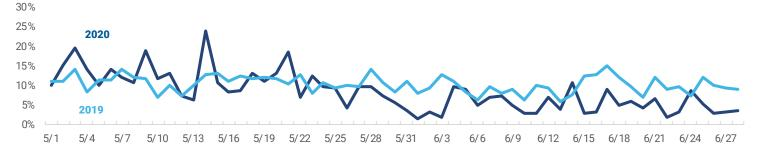


Daily COVID-19 deaths and 7-day rolling average



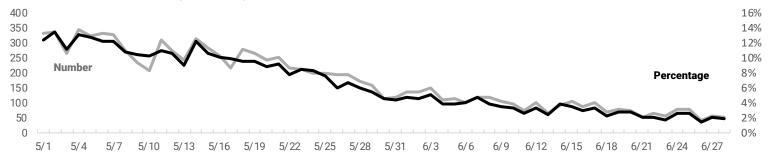
COVID-19 symptoms are similar to those of influenza, so monitoring influenza-like illness (ILI) may also help identify COVID-19. ILI activity in 2020 that is higher than what was experienced in 2019 could indicate the presence of COVID-19 in the community.

Percentage of daily emergency department (ED) visits due to influenza-like illness (ILI) in Chicago, 2020 vs. 2019



COVID-19-like illness (CLI) is a new tool used to help track trends in COVID-19 activity. An increase in the number and percentage of ER visits due to CLI could indicate an increase in COVID-19 activity in the community.

Number and percentage of daily emergency department (ED) visits due to COVID-19-like illness (CLI) in Chicago, 2020



Percentage of daily emergency department visits attributed to ILI and CLI for Chicago zip codes based on chief complaint submitted to ESSENCE

