

# Ogden Avenue / North Lawndale Community Roundtable

August 2020



### **Agenda**

- 1. Corridor Manager RFP Update Caroline Rendon, LISC
- Chicago Connected Lauren Burdette, Office of Equity and Racial Justice
- 3. Vacant Lot Greening Sites Brian Hacker, DPD
- 4. Urban Main Streets Dionne Baux, Main Street America
- 5. Open Discussion and Next Steps



## Corridor Manager Update



## Chicago Connected Program







Monday, August 24, 2020



# Data on internet access in Chicago confirms what families are saying – we have an inequity





- 100,000 kids across 60,000 households
- Mostly African American/Latinx neighborhoods
  - Just over 1 in 3 households in Austin
  - Nearly 1 in 3 households in Humboldt Park
  - Nearly 1 in 2 households in West Englewood

## <u>The immediate COVID need for internet access will help build</u> <u>permanent infrastructure to bridge the Digital Divide</u>

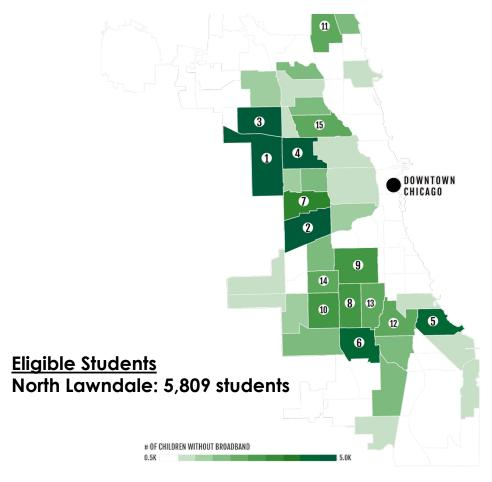
- Even post-COVID, internet access is a critical issue to promoting educational outcomes and righting broader inequities (poverty, housing access, food access)
- Research indicates that internet access can improve students' GPAs and can improve standardized test scores
- Internet access will help with engaging children in summer school and reducing summer crime

<sup>\* &</sup>quot;Digital Equity in Education", Kids First Chicago & Metropolitan Planning Council, April 2020 (students 18 and under)

<sup>\*\*</sup> CPS Data for Google Meet and Platform Access from April 26 - May 2



# Areas with the highest concentration of students without access to broadband are predominately on the South & West sides



#### # of Students

#### 15 Most Affected Community Areas

| 1.  | AUSTIN                    | WEST SIDE            | 7,801 |
|-----|---------------------------|----------------------|-------|
| 2.  | SOUTH LAWNDALE            | WEST SIDE            | 6,624 |
| 3.  | BELMONT CRAGIN            | NORTH/NORTHWEST SIDE | 5,218 |
| 4.  | HUMBOLDT PARK             | WEST SIDE            | 5,195 |
| 5.  | SOUTH SHORE               | SOUTH SIDE           | 3,994 |
| 6.  | AUBURN GRESHAM            | FAR SOUTHWEST SIDE   | 3,744 |
| 7.  | NORTH LAWNDALE            | WEST SIDE            | 3,550 |
| 8.  | WEST ENGLEWOOD            | SOUTHWEST SIDE       | 3,089 |
| 9.  | NEW CITY                  | SOUTHWEST SIDE       | 2,992 |
| 10. | CHICAGO LAWN              | SOUTHWEST SIDE       | 2,769 |
| 11. | WEST RIDGE                | FAR NORTH SIDE       | 2,609 |
| 12. | GREATER GRAND<br>CROSSING | SOUTH SIDE           | 2,539 |
| 12  | ENGLEWOOD                 | SOUTHWEST SIDE       | 2,392 |
|     |                           |                      |       |
| 14. | GAGE PARK                 | SOUTHWEST SIDE       | 2,366 |
| 15. | LOGAN SQUARE              | NORTH/NORTHWEST SIDE | 2,327 |
|     |                           |                      |       |

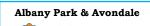
<sup>\*</sup> See <u>**US Census Bureau**</u>, 2019, 2014-2018 American Community Survey 5-year estimates





- One of the largest and longest city-run internet accessibility program in the country (100,000+ students, 60,000+ households)\*
  - Focus on high-speed, fixed-line, household internet access (wireline ensures reliability, consistency of speed, and can most quickly connect Chicagoans)
  - Includes a WiFi "hotspot" component focused on students in temporary living situations and the small percentage of homes where wired-service cannot be used
- Student household eligibility based on six equity factors\*:
  - Economic circumstances indicating that the cost of internet will likely be a challenge (e.g., Medicaid, eligibility for free meals, homelessness, UIC's researched-based Community Hardship Index)
  - 2. **Student-level factors** indicating students who are most likely to be disadvantaged academically (Diverse Learning, English Language Learning)

#### **On-the-ground Collaboration**



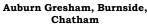




























































## Myths vs. Facts About Chicago Connected





It could take four years to get connected to the internet.



Eligible families can sign up for internet access **immediately**.

Families need to share a Social Security Number to sign up.



Families do not need to have or share a Social Security number to sign up. There are several other forms of ID allowed, such as a driver's license, a utility bill in the applicant's name, or even current employment badge / photo ID.

Families who sign up need to pass a background check.



Families who sign up **do not undergo a background check**.

Families will be responsible for secret additional charges (modem, data overages, etc.)

Families who sign up **do not receive a bill.** There are no connection or modem fees, with the exception of a customer that asks for excessive home visits or does not return equipment.



### Questions?

To find out if you're eligible, call CPS at (773) 417-1060 or visit CPS.edu/GetConnected

# Vacant Lot Greening – Potential Sites














## Urban Main Streets Program



## Open Discussion and Next Steps



### **Next Steps**

- 1. Selection & onboarding of Corridor Manager
- 2. Corridor visioning workshop and RFP release in fall 2020
- 3. Next Neighborhood Roundtable (late September)

